

Appendix 4E

Preliminary Final Report to the Australian Stock Exchange

Name of Entity	1300SMILES Limited
ABN	91 094 508 166
Financial Year Ended	30 June 2016
Previous Corresponding Reporting Period	30 June 2015

Results for Announcement to the Market

		\$'000	Percentage increase/ (decrease) over previous corresponding period		
Revenue from ordinary activities	S	36,411	(0.4)%		
Profit / (loss) from ordinary activities after tax attributable to members		7,623	16%		
Net profit / (loss) for the period attributable to members		7,623	16%		
Dividends (distributions)	Amount pe	r security	Franked amount per security		
Final Dividend	11.5 c	ents	100%		
Interim Dividend	11.0 c	ents	100%		
Record date for determining ent	titlements to the d	ividends			
(if any)			21 September 2016		
Brief explanation of any of the figures reported above necessary to enable the figures to be understood:					
Refer to the accompanying direct	ctor's report, finan	cial statements	and notes.		

Dividends

Date the dividend is payable	29 September 2016
Record date to determine entitlement to the	21 September 2016
dividend	
Amount per security	11.5 cents
Total dividend	\$2,723,014
Amount per security of foreign sourced	Nil
dividend or distribution	
Details of any dividend reinvestment plans in	N/A
operation	
The last date for receipt of an election notice	N/A
for participation in any dividend reinvestment	
plans	



NTA Backing

	Current Period	Previous corresponding period
Net tangible asset backing per ordinary security	52.2 cents	44.6 cents

Commentary on the Results for the Period

Refer to the accompanying director's report, financial statements and notes.

Audit/Review Status

This report is based on accounts to which one of the following applies: (Tick one)				
The accounts have been audited V The accounts have been subject to review				
The accounts are in the process of		The accounts have not yet been		
being audited or subject to review		audited or reviewed		

Financial Statements

Refer to the accompanying director's report, financial statements and notes.

By Order of the Board Bryan Dulhunty Company Secretary 11 August 2016



ANNUAL REPORT

For the year ended 30 June 2016







1300SMILES Limited Contents 30 June 2016

CONTENTS

Letter from the Managing Director	1
Directors' Report	8
Auditor's Independence Declaration	21
Corporate Governance Statement	22
Consolidated Statement of Comprehensive Income	23
Consolidated Balance Sheet	24
Consolidated Statement of Changes in Equity	25
Consolidated Statement of Cash Flows	26
Notes to the Financial Statements	27
Directors' Declaration	63
ndependent Auditor's Report	64
Shareholder Information	66

DIRECTORS

Robert Jones, Chairman
Dr Daryl Holmes, Managing Director
Dr Glen Richards, Non-Executive Director

COMPANY SECRETARY

Bryan Dulhunty

REGISTERED OFFICE AND PRINCIPAL BUSINESS OFFICE

1300SMILES Limited Ground Floor 105 Denham Street Townsville QLD 4810 Telephone: + 61 7 4720 1300

INTERNET ADDRESS

www.1300SMILES.com.au

Facsimile: +61 7 4771 5217

LEGAL ADVISERS

Corporate

Thomson Geer Lawyers Level 16 Waterfront Place 1 Eagle Street Brisbane QLD 4000

Operational

Wilson Ryan Grose Lawyers 51 Sturt Street Townsville QLD 4810

AUDITOR

PKF Hacketts Audit Level 6, 10 Eagle Street GPO Box 1568 Brisbane, QLD, 4000

COUNTRY OF INCORPORATION

Australia

STOCK EXCHANGE LISTING

Australian Securities Exchange Limited ASX Code: ONT

AUSTRALIAN BUSINESS NUMBER

ABN 91 094 508 166

SHARE REGISTER

Computershare Investor Services Pty Limited 117 Victoria Street West End QLD 4001 Telephone: +61 7 3237 2100



LETTER FROM THE MANAGING DIRECTOR

Dear Shareholders,

I am extremely pleased to deliver our accounts for the year ended 30 June 2016. The results are solid and strong. I am especially happy to report that 1300SMILES has declared a record final dividend of 11.5c and a record full year total dividend of 22.5c per share.

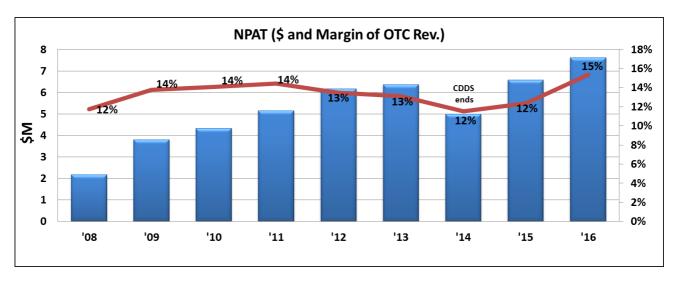
Over a decade in which everything about business, technology, and society has been changing rapidly, our company's single core focus has continued to deliver good returns to shareholders.

Our services to patients, our management tools, and our administrative processes have all improved radically over the past decade, but we have maintained our solid focus on providing quality dental care to patients, an attractive working environment to dentists and staff, and good financial results for shareholders.

The overall result for 2016 is consistent and pleasing, but with a notable difference from previous periods. A consistent and quite normal aspect of our results is that our Net Profit After Tax and Earnings Per Share were both up by an acceptable 15.8%. The unusual aspect of this good result is that it was achieved in a period in which Revenue was flat. I will discuss this further after the main results presentation.

Financial Results for the year ended 30 June 2016

- NPAT up 15.8% to \$7.6 million
- Earnings per Share up 15.8% to 32.2c
- Full year dividend up 17.2% to 22.5c
- Cash balance up 20.0% to \$7.5 million
- Revenue (Statutory) unchanged at \$36.4 million
- Revenue (Over-the-Counter) down 3.9% at \$51.1 million
- EBITDA up 8.1% to \$13.1 million
- Bank debt unchanged at \$0



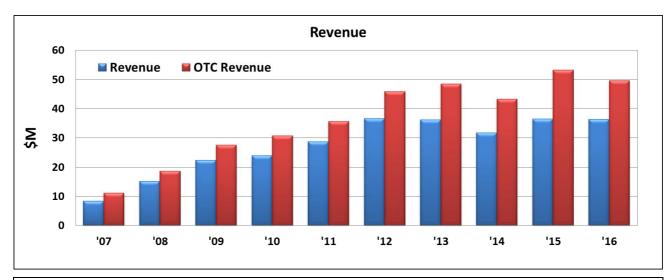
Shareholders know that we are fierce in our determination to make acquisitions only on terms which are immediately advantageous to shareholders. We made one strategic, bolt-on acquisition late in the 2016 financial year. The acquired practice was subsequently re-located and consolidated with an existing practice nearby, delivering a strong positive increment to profit which we expect to continue and grow in the financial year just beginning.



The dental market remains somewhat confused by the activity of private health insurers, private equity firms and other players with shallow roots in the dental industry. 1300SMILES plays a long game and we will wait until the acquisition opportunities are better. I speculate that the current market conditions will create significant opportunities for us in the foreseeable future.

2016 was a year in which much of our profit growth came from internal improvements--an achievement of which all our staff should be proud. Our relentless focus on costs and efficiency came to the fore in the 2016 year, and we finished the year leaner and more efficient than ever.

I expect Revenue growth to resume, following the current period of political and economic uncertainty, and as it does so I expect we'll see an increased portion of Revenue falling through to the bottom line. Within the 2016 financial year we saw notably positive improvements from the third to the fourth quarters, and I expect this trend to continue into the 2017 financial year.



Reconciliation of OTC Revenue (non-IFRS) to Statutory Revenue (per Financial Statements)												
	'05	'06	'07	'08	'09	'10	'11	'12	'13	'14	'15	'16
OTC Revenue (\$m)	7.0	8.3	11.2	18.6	27.6	30.7	35.7	45.9	48.5	43.3	53.2	51.1
Less amount retained by self-employed Dentists (\$m) 1.6 2.1 2.8 3.4 5.3 6.8 6.9 9.2 12.3 11.5 16.7					14.7							
Statutory Revenue (\$m)	5.4	6.2	8.4	15.2	22.4	23.9	28.7	36.7	36.2	31.8	36.5	36.4

"Revenue" in the chart above is the Revenue we report in our statutory accounts. "Over-the-Counter (OTC) Revenue" is a measure which captures the full value paid by patients for all services rendered. OTC Revenue gives a clearer indication of the scale of our business. The difference is that "Revenue" excludes the portion of patient fees retained by self-employed dentists.

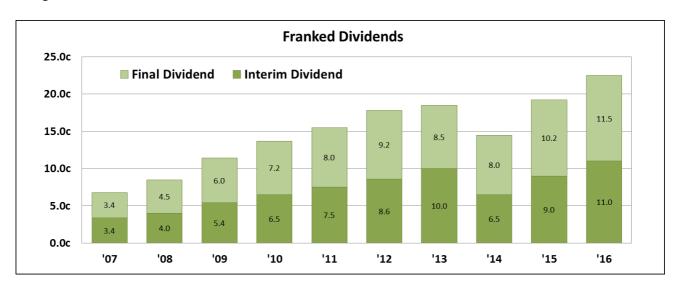
Dividends

As I have reported many times before, the directors of 1300SMILES are committed to declare dividends which give shareholders the opportunity to participate fully as the owners of the business. This year's final dividend is our highest final dividend ever and the highest ever dividend for any period.

In setting this year's final dividend at 11.5c per share (bringing the full year dividend to 22.5c fully franked) your directors considered the increase in the year's Earnings Per Share, the company's future capital requirements, and the fact that the company has no debt and a cash balance of over \$7.5 million.



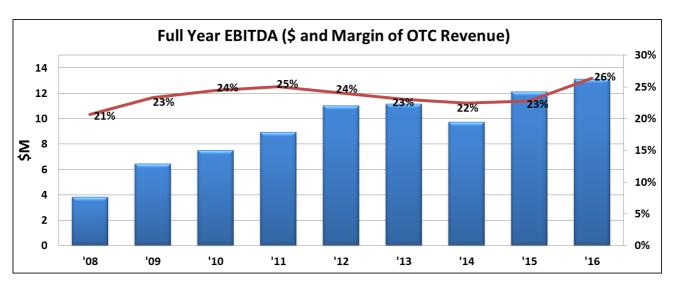
I notice that our full year dividend of 22.5c for the 2016 is more than the combined full year dividends for the 2008 and 2009 years--two good, solid years of which we were quite proud. By sticking to our knitting over the intervening years we've delivered an acceptable result for shareholders, and we aim to carry on doing so.



Earnings Before Interest, Tax, and Depreciation (EBITDA)

We report our EBITDA result because it is important to many in the financial community. EBITDA can be seen as a measure of our core business, regardless of our capital structure of our business. As a dollar figure, our EBITDA for the year was up 8.1% to \$13.1 million.

A related measure is our EBITDA Margin, which is EBITDA divided by OTC Revenue. The EBITDA Margin reflects the efficiency with which our company converts its Revenue to profit, again excluding the effect of the company's financial structure. Our EBITDA Margin improved from 22.8% to 25.6% for the full year.



The EBITDA Margin is just one measure. 1300SMILES operates in a favourable range on this measure, as shown in the chart above, but I note that the EBITDA Margin should never be considered in isolation. There are conceivable changes to our business which could be clearly positive but which could nevertheless cause our EBITDA Margin to decrease for some period of time. In saying so I make no forecast, but seek rather to ensure that shareholders understand this aspect of our accounts more fully.



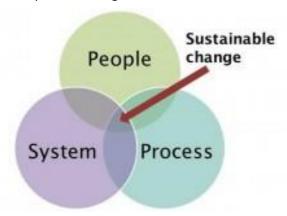
Future capital requirements

Shareholders should have no doubt whatever that 1300SMILES will continue to pursue sensible, profitable acquisitions. Our balance sheet is strong, and we believe we have access to capital sufficient to fund any opportunity we may choose to pursue. Our buying capacity comprises our cash balance, our established but undrawn bank lending facilities, and our access to equity capital markets.

Operating efficiency

The directors and management of 1300SMILES never rest when it comes to improving the efficiency and performance of our operations. We've been working on this for more than a decade now and we'll keep on doing so, as this is a job which will never be finished.

Some of these efforts have immediate effects and some are helpful over longer periods. In the 2016 year the results of many of these efforts made themselves visible in our accounts. Among these is our ongoing Performance Management Project, which aims to deliver the best possible and most cost-effective corporate management.



Within our Performance Management Project we have just completed a major upgrade of our corporate management software. We have now largely completed the process of digitising, streamlining, and automating all head office processes. Our managers have access to better management data, faster, and at lower cost than ever before. We completed the transition to our new information management system late in the 2016 year, so it had only a small effect on the current year's results. The full effect will be apparent in all future periods.

While implementing better management tools and reducing expenses, we have stayed focused on building a culture of efficiency and effectiveness. We will spend money where it makes sense but everyone in our management structure knows that we expect solid, measurable benefits from every expenditure. Our call centre operation, for example, is at the core of our marketing effort. During the year we expanded our call centre operation, delivering increased Revenue from this operation while actually decreasing our total telephone expense. We expect continued growth in the contribution to Revenue from our call centre.

During the year we consolidated two of our practices into a single location, delivering an incremental reduction in rent and facilities expense while maintaining the Revenue formerly produced by the two separate facilities. In this case the increment to profit was large and immediate.

This fact is built into every one of our practices: wherever we buy, build, or renovate a facility, we make sure there's room to add in extra dentists. This extra capacity costs little up front but delivers generous increases to profit as we proceed with intensifying our activity at each site.

Also during the 2016 year we sold one practice which no longer met our performance standards, delivering a solid profit. While we do not regard the selling of practices as part of our core business I would note that our management discipline sometimes reveals that our business and shareholders would be well served by disposing of certain assets. If and when we decide to sell a given practice, we are certain that doing so makes a positive contribution to shareholder returns.



Another aspect of our operating efficiency is geography. The maldistribution of dentists across Australia is an issue which has dogged the industry and the various state health systems for many years. While the extremity of the situation has diminished somewhat over the past few years, it is still the case that there are too many dentists in the big cities, where many of them are much less busy than they would like to be. In contrast, dental practices located outside the major cities enjoy steady demand for appointments. Most 1300SMILES facilities are located in larger regional centres and in suburbs of major cities, and this approach continues to serve us well.

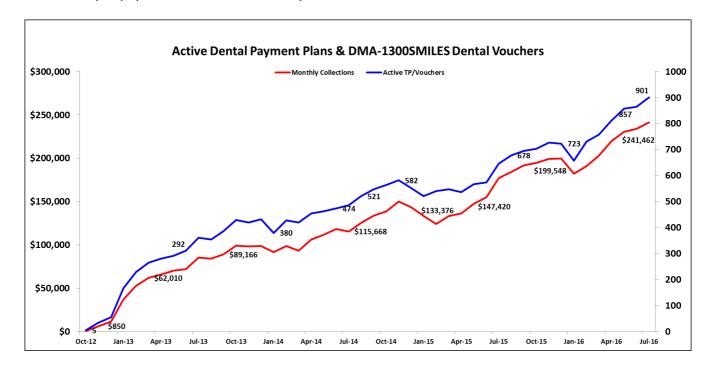
This does not in any way diminish the importance of our capital city facilities, all of which make solid contributions to profit. But it does underscore the importance of ensuring that city practices have special competitive advantages, because the outlook for yet another urban dental practice with no distinctive edge is poor indeed. I contend that our many service innovations and centralised professional marketing and management create an essential advantage for our central city practices.

Family dentistry: availability, accessibility, and affordability

The core business of 1300SMILES is owning, operating, and optimising dental practices by delivering quality dental services to ever more people across Australia.

For the foreseeable future, dentistry will remain a retail business in the sense that dental services can only be delivered to one patient at a time, by one or two professionals devoting their entire attention to that one patient. Those services must be available, accessible, and affordable to patients.

In previous reports I have discussed in detail our 1300SMILES Dental Vouchers program. This program gives patients affordable access to essential dental work which might otherwise have been unavailable to them. The Vouchers enable patients to fund their treatment via fixed weekly direct debit payments of \$49 to \$99. Patients choose a payment scheme compatible with their family budgets while our company has the certainty of payment via the direct debit system over the course of treatment.




To learn more about 1300SMILES Dental Vouchers please visit https://www.dentalmembers.com.au/1300-smiles-vouchers.




The 1300SMILES Dental Vouchers scheme fits perfectly with our key objectives of availability, accessibility, and affordability. Vouchers continue to deliver growth to our business, in terms of both Revenue and significant numbers of new patients, keeping our dentists supplied with a steady stream of work.

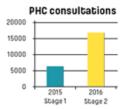
Youth With A Mission (YWAM)

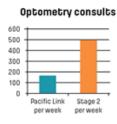
In last year's report I mentioned that YWAM's new medical/dental ship, the MV YWAM PNG, had just completed its nine week maiden voyage rendering essential care to our nearest neighbours up in Papua New Guinea.

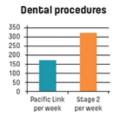


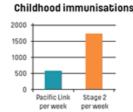


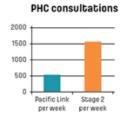












The new ship's operations have since increased to the planned level. Just since February 2016, this one ship and its hundreds of volunteers have delivered urgent dental care to 1,900 people, optometry care to over 6,000 people with sight-saving eye operations to 184, medical treatments to over 22,000 people, and basic healthcare training to hundreds of people who live in villages which might not otherwise have access to even basic medical attention once a year or, in many cases, never.



YWAM creates an extraordinary amount of value. Consultants AEC Group recently estimated that the value of labour performed by YWAM volunteers over the past four years was more that \$24 million. Absent these volunteers, most of this valuable work would never have been completed, because the personnel and supporting resources simply would not have been available.

I would urge shareholders to visit YWAM's web site: www.ywamships.org.

Thank you

As always I express my enthusiastic thanks to all of our hard working dentists, clinical staff, and management staff, all of whom have worked hard to deliver the good results reported here. I also thank you, our shareholders, for your continuing trust and support.

Yours faithfully

Daryl

Daryl Holmes Managing Director





ABOUT 1300SMILES LTD

OVERVIEW OF THE COMPANY'S BUSINESS

1300SMILES Ltd owns and operates full-service dental facilities at its sites in New South Wales, South Australia, and in the ten major population centres in Queensland. The company continually seeks to expand its presence into other geographical areas throughout Australia. It does so both by establishing its own new operations and by acquiring existing dental practices. The administrative and corporate offices are in Townsville.

1300SMILES enables the delivery of services to patients by providing the use of dental surgeries, practice management and other services to self-employed dentists who carry on their own dental practices. The services provided by the company allow the dentists to focus on the delivery of dental services rather than on the administrative aspects of carrying on their businesses. The dentists pay fees to the company for the provision of these services under a Dental Service Agreement with the company. In some circumstances the company also employs qualified dentists.

The dentists who use the company's services range from new graduates to experienced dental professionals. Several dentists who use the company's services have special interests and experience in such areas as endodontics, oral surgery, implants and periodontics and cross-refer work to other dentists who use the company's services.

The company provides comprehensive services in the areas of marketing, administration, billing and collections, and facilities certification and licensing to all participating dentists. The company also provides all support staff, equipment and facilities, and sources all consumable goods using the buying power which derives from such a large group of dental businesses.

FUTURE DEVELOPMENTS

The company's core objective is to continue to increase profits and shareholder returns while providing a rewarding environment for our staff and the dentists using our facilities.

The company aims to achieve a combination of organic growth in its existing locations and the addition of new practice management facilities.

The key drivers for future growth of the company are:

- Increasing profits by attracting more dentists to our existing facilities and expanding those facilities which are already at full capacity;
- Assisting dentists who already practice within the 1300SMILES system to increase their turnover and income through benchmarking, training, and mentoring;
- Establishing new practices in existing and new regions (greenfield sites);
- Acquiring substantial existing practices where we can do so on favourable terms; and
- Managing dental facilities owned by others.

DENTIST ENQUIRIES

Owners of dental practices who are interested in unlocking the goodwill value of their businesses (or freeing themselves from all the management hassles) are invited to contact Dr. Daryl Holmes, Managing Director, on +61 (7) 4720 1300 or md@1300SMILES.com.au.

Qualified dentists who wish to know more about joining one of our established facilities are encouraged to contact Dr. Holmes directly or email dentalcareers@1300smiles.com.au or visit our website www.1300smiles.com.au/careers.





Your directors present their report on the consolidated entity consisting of 1300SMILES Limited and the entities it controlled at the end of, or during, the year ended 30 June 2016. Throughout the report, the consolidated entity is referred to as the group.

Directors and company secretary

The following persons were directors of 1300SMILES Limited during the whole of the financial year and up to the date of this report:

Robert Jones (Non-Executive Chairman)
Dr Daryl Holmes (Managing Director)
Dr Glen Richards (Non-Executive Director)
William Bass (Non-Executive Director; to 30 September 2015)

Bryan Dulhunty (Company Secretary; from 30 September 2015)

The company secretary is Mr Bryan Dulhunty who was appointed to the position of company secretary in September 2015. He is the managing director of CoSA Life Sciences, who specialize in providing company secretarial, CFO services, and corporate governance advice.

Principal activities

During the financial year the principal continuing activity of the group was to provide dental and management services in Australia.

Dividends - 1300SMILES Limited

Dividends paid to members during the financial year were as follows:

	2016 \$'000	2015 \$'000
Final dividend for the year ended 30 June 2015 of 10.2 cents (2014: 8.0 cents) per ordinary share paid on 16 October 2015 fully franked based on a tax rate of		
30%	2,415	1,894
Interim dividend for the half year ended 31 December 2015 of 11.0 cents (2014: 9.0 cents) per ordinary share paid on 18 March 2016 fully franked based on a tax		
rate of 30%	2,605	2,131
	5,020	4,025

Since the end of the financial year, the directors have recommended the payment of a final ordinary dividend of 11.5 cents (\$2,723,014) to be paid on 29 September 2016 out of retained earnings at 30 June 2016.

Review of operations

The profit for the group after providing for income tax amounted to \$7,623,000 (30 June 2015: \$6,580,000).

Detailed comments on operations up to the date of this report are included separately in the Annual Report. Please refer to the Letter from the Managing Director.

Significant changes in the state of affairs

Significant changes in the state of affairs of the group during the financial year were as follows: Sale of our Springwood, Queensland practice on 23 December 2015 and the group acquired a dental practice in Brendale, Queensland on 28 April 2016.



Events since the end of financial year

A fully franked final dividend of 11.5 cents per share has been declared and is payable on 29 September 2016.

Apart from the matter mentioned above, no other matter or circumstance has arisen since 30 June 2016 that has significantly affected, or may significantly affect the group's operations, the results of those operations, or the group's state of affairs in future financial years.

Likely developments and expected results of operations

- Ongoing opportunistic acquisitions
- Continued organic growth of existing practices
- · Ongoing investigation of greenfield sites for new practices

Information on directors Robert Jones

Non-Executive Chairman MAICD

Experience and expertise:

Mr Jones was a Director and Chairman of the Mater Health Services North Qld Ltd from 1993 until 2013. Mater Health Services North Qld Ltd owns and operates two fully accredited private hospitals in Townsville, the Mater Hospital (Pimlico) and Mater Hospital (Hyde Park).

Mr Jones is a member of the Australian Institute of Company Directors.

Other current Directorships: Hermit Bus Park Service Pty Ltd (unlisted)

Former Directorships (in the last 3 years): Mater Health Services North QLD Ltd (unlisted)

Special responsibilities: Nil

Interests in shares: 34,606 ordinary shares in 1300SMILES Limited

Interests in options: None

Dr Daryl Holmes

Managing Director BDSc (Hons) MAICD

Experience and expertise:

Dr Holmes is the founder of 1300SMILES Limited and a qualified dentist having obtained his dental qualifications (BDSc (Hons)) at Queensland University in 1987. During the last two years of his five year degree he accepted a scholarship from the Royal Australian Air Force (RAAF). Upon completion of his degree he practised dentistry as a RAAF Dental Officer (1988-91). Thereafter, in 1991, he began private dental practice in Ayr and Home Hill, North Queensland.

For the next 12 years he pioneered and perfected a range of innovative management and marketing techniques for his dentistry business, in the process transforming a cottage industry into a polished and professional customer service experience, backed up by affordable high quality dental health care. 1300SMILES Limited successfully listed on the ASX in March 2005. It now operates practices in the ten major population centres in Queensland and more recently in New South Wales and South Australia.



Information on directors (continued)

Dr Holmes has been a member of the Australian Dental Association (ADA) for 29 years.

Dr Holmes has been a Director and Chairman of the Cowboys Leagues Club for the past 14 years, and in May 2014 he was elected chairman.

Other current Directorships: Cowboys Leagues Club Ltd (Public, unlisted)

Dental Members Australia Pty Ltd (unlisted)

Former Directorships (in the last 3 years): None

Special responsibilities: Nil

Interests in shares: 14,711,729 ordinary shares in 1300SMILES Limited

Interests in options: None

Dr Glen Richards

Non-Executive Director B.V.Sc.(Hons), M.Sc., F.A.I.C.D.

Experience and expertise:

Dr Richards is a qualified veterinarian and founding Managing Director of Greencross Limited. Dr Richards practiced companion animal medicine and surgery in Brisbane, Townsville and London before commencing practice ownership and establishing Greencross Vets in Townsville in 1994. He was a cofounder and director of Mammoth Pet Holdings Pty Ltd (Petbarn and Animates) up until the time of merger. Dr Richards is a past director of Lyppard Australia, one of Australia's leading Veterinary wholesalers. He established China's first western veterinary practice (Shanghai PAW) in 2001. Dr Richards has been a Member of Australian Veterinary Association since 1988, with special interest groups in Small Animals and Practice Management.

Dr Richards is currently a non-executive director of Regeneus Ltd (ASX: RGS) an ASX listed clinical-stage regenerative medicine company, a non-executive director of Greencross Ltd (ASX: GXL) an operator of over 200 pet stores and over 130 high quality full-service veterinary facilities across Australia and a non-executive director of US based SmartVet Pty Ltd an animal health company that develops novel veterinary medicines, vaccines and delivery platforms to improve livestock productivity.

Other current Directorships: Greencross Ltd (listed)

Regeneus Ltd (listed)
SmartVet Pty Ltd (unlisted)

Former Directorships (in the last 3 years): None

Special responsibilities: Nil

Interests in shares: 68,300 ordinary shares in 1300SMILES Limited

Interests in options: None



Information on directors (continued)

William Bass

Non-Executive Director and Company Secretary – to 30 September 2015 BEcon, CA, FGIA, FInstlB, MAICD, JP(Qual)

Experience and expertise:

Mr Bass has considerable corporate and listed Company experience. He brings extensive commercial and financial management experience from a range of leading Australian and international public companies including General Electric, Billabong, Country Road and On Card International.

Other current Directorships: China Magnesium Corporation Limited

Silicon Lakes Limited (unlisted)
Alzheimer's Australia, Inc. (unlisted)

Alzheimer's Australia (Qld) Limited (unlisted)

Former Directorships (in the last 3 years): None

Special responsibilities: Company Secretary

Interests in shares: 16,200 ordinary shares in 1300SMILES Limited

Interests in options: None

Meetings of directors

The number of meetings of the company's board of directors and board committee held during the year ended 30 June 2016, and the number of meetings attended by each director were:

Attended	Held
10	10
10	10
10	10
2	2
	10 10

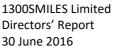
^{*} William Bass finished on 30 September 2015.

Remuneration report (audited)

The directors present the 1300SMILES Limited 2016 remuneration report, outlining key aspects of our remuneration policy and framework, and remuneration awarded this year.

The report is structured as follows:

- (a) Key management personnel (KMP) covered in this report
- (b) Remuneration policy and link to performance
- (c) Board performance evaluation
- (d) Elements of remuneration
- (e) Link between remuneration and performance
- (f) Remuneration expenses for executive KMP
- (g) Contractual arrangements for executive KMP
- (h) Non-executive director arrangements
- (i) Other statutory information
- (j) Voluntary information: remuneration received





(a) Key management personnel covered in this report

Non-executive and executive directors (see pages 9 to 11 for details about each director)

Robert Jones

Dr Daryl Holmes

Dr Glen Richards

William Bass (to 30 September 2015)

Other key management personnel
Name Position

Jeremy Palmer General Manager (from 29 March 2016)

(b) Remuneration policy and link to performance

The board as a whole directly undertakes the responsibilities normally referred to a Remuneration Committee. The board reviews and determines our remuneration policy and structure annually to ensure it remains aligned to business needs, and meets our remuneration principles. In particular, the board aims to ensure that remuneration practices are:

- competitive and reasonable, enabling the company to attract and retain key talent
- aligned to the company's strategic and business objectives and the creation of shareholder value
- transparent and easily understood, and
- acceptable to shareholders.

This includes responsibility for determining and reviewing remuneration arrangements for its directors and executives. The performance of the group and company depends on the quality of its directors and executives. The remuneration philosophy is to attract, motivate and retain high performance and high quality personnel.

The board is responsible for determining remuneration packages applicable to the executive director. The executive director determines the remuneration packages for the senior executives of the company in accordance with compensation guidelines set by the board.

The board assesses the appropriateness of the nature and amount of remuneration of directors on a periodic basis by reference to relevant employment market conditions with the overall objective of ensuring maximum stakeholder benefit from the retention of a high quality board and executive team. It is intended that the manner of payments chosen will be optimal for the recipient without creating undue cost for the company. Further details on the remuneration of directors and executives are set out in this Remuneration Report.

In accordance with best practice corporate governance, the structure of non-executive directors and executive remunerations are separate.

(c) Board performance evaluation

The performance of the Board is reviewed periodically. A Board evaluation process including an evaluation of individual non-executives was last undertaken during the 2016 financial year.

The 2016 review encompassed feedback on the Chair and individual non-executive Directors as well as consideration of Board succession planning, diversity and breadth and sufficiency of skills represented on the Board. At that time, the results confirmed that the Board continues to function in an appropriate manner. The Board also carries out informal performance monitoring sessions at each in-person meeting of the Board.



Board Skill Matrix

The Company has developed a skills matrix setting out the mix of skills and diversity that the Board is currently has or is looking to achieve in its membership. The skills matrix helps to identify any gaps in the collective skills of the Board that can then be addressed through professional development initiatives for Directors and in Board succession planning.

- A review of Board skills and experience was undertaken during the 2016 financial year, and the
 collective skills and experience of the current Board and skills the Board is looking to achieve in its
 membership are in the areas of, but not limited to industry experience and the growth, acquisition
 and management of independent operating units.
- Industry experience: approved products substantial experience in the global supply of approved products;
- Executive leadership experience in global communities substantial experience in senior executive roles for businesses across multiple global locations;
- Strategy substantial experience in the development and implementation of strategic plans to deliver investor returns over time;
- Capital management substantial experience in capital management strategies, including partnerships and capital raisings;
- Financial and risk management expertise and experience in financial accounting and reporting, internal controls and financial disclosure;
- Human resources substantial experience in oversight of remuneration, incentives, equity programs, benefits and employment contracts; and
- Governance substantial experience in public entity disclosure, management oversight and inquiry, listing rules and compliance.

Each of these skills is well represented on our Board.

(d) Elements of remuneration

Non-executive director remuneration

The company seeks to set aggregate remuneration at a level which provides the company with the ability to attract, retain and motivate directors of the highest calibre, whilst incurring a cost which is acceptable to shareholders.

ASX listing rules requires that the aggregate non-executive directors' remuneration shall be determined periodically by a general meeting.

The company has resolved that the maximum aggregate amount of directors' fees (which does not include remuneration of executive directors and other non-director services provided by directors) is \$150,000 per annum. Non-executive directors are entitled to be reimbursed for their reasonable expenses incurred in connection with the affairs of the company. A director may also be remunerated as determined by the directors if that director performs additional or special duties for the company. A former director may also receive a retirement benefit of an amount determined by the directors in recognition of past services, subject to the ASX Listing Rules and the Corporations Act 2001.

The remuneration of non-executive directors is detailed in part (g) of this remuneration report.

Executive director and other key management personnel remuneration

The company aims to develop remuneration packages properly reflecting each person's duties and responsibilities whilst ensuring the remuneration is competitive in attracting, retaining and motivating people of the highest quality.



Executive directors and senior executives may receive bonuses at the discretion of the board on the achievement of specific goals relating to the performance of the company.

Fixed remuneration, consisting of base salary, superannuation and non-monetary benefits, are reviewed annually by the Remuneration Committee, based on individual and overall performance of the entity and comparable market remuneration.

(e) Link between remuneration and performance

Remuneration is reviewed on an annual basis by the board and increases are at the discretion of the board. Bonuses and incentive payments are at the discretion of the board.

(f) Remuneration expenses for executive KMP


The following table shows details of the remuneration expense recognised for the group's executive key management personnel for the current and previous financial year measured in accordance with the requirements of the accounting standards.

Fixed Remuneration				
	Short-term benefits	Post-employment	Annual and long	
Name	Salary and fees	benefits	service leave	Total
	\$	\$	\$	\$
Non-Executive Directors				
Robert Jones				
2016	27,523	2,615	-	30,138
2015	27,523	2,615	-	30,138
William Bass *				
2016	14,381	654	-	15,034
2015	57,523	2,615	-	60,138
Dr Glen Richards				
2016	30,000	-	-	30,000
2015	4,566	434	-	5,000
Executive Directors				
Dr Daryl Holmes				
2016	82,557	7,843	-	90,400
2015	82,557	7,843	-	90,400
Other Key Management	Personnel			
Jeremy Palmer **				
2016	40,098	3,809	-	43,908
2015	-	-	-	-
Basil Ahyick #				
2016	-	-	-	-
2015	198,805	18,886	-	217,691
Total 2016	194,559	14,921	-	209,480
Total 2015	370,975	32,392	-	403,367

^{*} William Bass finished on 30 September 2015.

^{**} Jeremy Palmer commenced as General Manager on 29 March 2016.

[#] Basil Ahyick finished as General Manager of Operations and Finance on 12 June 2015.





(g) Contractual arrangements with executive KMPs

Remuneration and other terms of employment for certain key management personnel are formalised in service agreements. Details of these agreements are as follows:

Dr Daryl Holmes (Managing Director)

Agreement commenced:

8 March 2005

Term of agreement:

The agreement may be terminated by either the company or Dr Holmes after two years by giving not less than three months' notice or by the company in the event of material breach of misconduct by Dr Holmes.

Details:

Dr Holmes' remuneration comprises a salary of \$90,400 inclusive of statutory superannuation entitlements and is reviewable on a yearly basis. In addition, Dr Holmes is entitled to be reimbursed for reasonable expenses incurred by him in carrying out his obligations under the agreement. Dr Holmes also provides dental services pursuant to a Dental Service Agreement on normal commercial terms and conditions. The directors believe that the remuneration is appropriate for the duties allocated to Dr Holmes, the size of the company's business, the industry in which the company operates and that Dr Holmes also receives income from a Dental Service Agreement with the company. There are no pay-outs upon resignation or termination, outside of industrial regulations.

Jeremy Palmer (General Manager)

Agreement commenced:

29 March 2016

Term of agreement:

The agreement may be terminated by either the company or Mr Palmer giving not less than 4 weeks' notice or by the company in the event of material breach of misconduct by Mr Palmer.

Details:

Mr Palmer's remuneration comprises a salary of \$180,000 inclusive of statutory superannuation entitlements and is reviewable on a yearly basis. In addition, Mr Palmer is entitled to be reimbursed for reasonable expenses incurred by him in carrying out his obligations under the agreement. There are no pay-outs upon resignation or termination, outside of industrial regulations.

Key management personnel have no entitlement to termination payments in the event of removal for misconduct.

(h) Non-executive director arrangements

Non-executive directors receive a board fee and fees for chairing or participating on board committees (see table below). They do not receive performance based pay or retirement allowances. The fees are inclusive of superannuation. The chairman does not receive additional fees for participating in or chairing other committees.

Fees are reviewed annually by the board taking into account comparable roles and market data.

Base fees	30 June 2016
Chair	\$30,000
Other non-executive directors	\$30,000



(i) Additional statutory information

Relative proportions of fixed vs variable remuneration expense

The following table shows the relative proportions of remuneration that are linked to performance and those that are fixed, based on the amounts disclosed as statutory remuneration expense in the table on page 14.

		Fixed remu	ıneration
	Name	2016	2015
Executive Directors	Daryl Holmes	100%	100%
Other key management personnel of the group	Jeremy Palmer	100%	-

Share-based compensation

Issue of shares

No shares were issued to directors and other key management personnel as part of compensation during the year ended 30 June 2016 (2015: nil).

Options

There were no options issued to directors and other key management personnel as part of compensation that were outstanding as at 30 June 2016 (2015: nil).

There were no options granted to or exercised by directors and other key management personnel as part of compensation during the year ended 30 June 2016 (2015: nil).

Shareholdings

The number of shares in the parent entity held during the financial year by each director and other members of key management personnel of the group, including their personally related parties, is set out below:

2016	Balance at the start of the year	Received as part of remuneration	Additions	Disposals/ other	Balance at the end of the year
Ordinary shares					_
Robert Jones	32,606	-	2,000	-	34,606
Dr Daryl Holmes	14,711,729	-	-	-	14,711,729
William Bass *	16,200	-	-	-	16,200
Glen Richards	57,500	-	10,800	-	68,300
Jeremy Palmer **	-	-	-	-	-
	14,818,035	-	12,800	-	14,830,835

^{*} Shareholding at date of resignation on 30 September 2015.

^{**} Commenced 29 March 2016.

2045	Balance at the start	Received as part of	Address	Disposals/	Balance at the end of
2015	of the year	remuneration	Additions	other	the year
Ordinary shares					
Robert Jones	32,606	-	-	-	32,606
Dr Daryl Holmes	14,711,729	-	-	-	14,711,729
William Bass	16,200	-	-	-	16,200
Glen Richards	-	-	57,500	-	57,500
Basil Ahyick [#]	50,016	-	49,984	-	100,000
	14,810,551	-	107,484	-	14,918,035

[#] Shareholding at date of resignation on 12 June 2015.



Loans given to key management personnel

As at 30 June 2016, there are no loans made to directors of 1300SMILES Limited and other key management personnel of the group, including their close family members and entities related to them.

Other transactions with key management personnel

The group is party to the following agreements on normal commercial terms and conditions with the managing director, Dr Daryl Holmes, or entities related to Dr Holmes:

- Golden Arch Pty Limited ATF the Whistler Trust provides rental premises;
- Ashbourne Park Pty Limited ATF Daryl Holmes Superannuation Fund provides rental premises;
- Three Island Pty Ltd provides rental premises; and
- Dental Members Australia Pty Ltd whereby the group refers new members to the dental plan, in return for commission.

The company received revenue for dental management services from Golden Arch (Qld) Pty Ltd for services provided under a Dental Service Agreement.

Included in operating lease commitments is \$196,927 committed to Ashbourne Park Pty Ltd over a period of 2 years, \$369,266 committed to Golden Arch Pty Ltd over a period of 2 years, and \$673,299 committed to Three Island Pty Ltd over a period of 10 years.

There were \$482,000 (2015:\$286,000) trade receivables and \$182,000 (2015:\$182,000) payables from related parties at the reporting date.

There were no loans to or from related parties at the reporting date.

During the year, the group made payments of \$286,337 (2015: \$415,982) to Dentist Members Australia Pty Ltd for dental plans.

Aggregate amounts of each of the above types of other transactions with key management personnel of 1300SMILES Limited:

	2016	2015
	\$	\$
Received for goods and services:		
DMA commission revenues	605,152	645,999
Dental management services	60,445	69,157
Payment for other expenses:		
Rental expense paid to related parties	651,374	553,040

Voting of shareholders at last year's annual general meeting

1300SMILES Limited received more than 98.4% of "yes" votes on its remuneration report for the 2015 financial year. The company did not receive any specific feedback at the AGM or throughout the year on its remuneration practices.

(j) Voluntary information: remuneration received

The amounts disclosed in the table on page 15 as executive and KMP remuneration for the 2016 financial year reflect the actual benefits received by each KMP during the reporting period. The remuneration values disclosed have been determined as follows:



Fixed remuneration

Fixed remuneration includes base salaries received, payments made to superannuation funds, the taxable value of non-monetary benefits received and any once-off payments such as sign on bonuses or termination benefits, see page 14 for details.

Fixed remuneration excludes any accruals of annual or long-service leave.

Shares under option

There were no options outstanding as at 30 June 2016 (2015: nil).

Shares issued on the exercise of options

There were no shares of 1300SMILES Limited issued on the exercise of options during the year ended 30 June 2016 (2015: nil).

Diversity

The Company values diversity and recognizes the benefits it can bring to the organization's ability to achieve its goals. Diversity can lead to a competitive advantage through broadening the talent pool for recruitment of high quality employees, by encouraging innovation and improving a corporation's image and reputation. Accordingly, the Group is committed to promoting diversity within the organisation and has adopted a formal policy outlining the Group's diversity objectives. It includes requirements for the Board to establish measurable objectives for achieving diversity and for the Board to annually assess the objectives, and the Group's progress in achieving these objectives.

A copy of the diversity policy is available at www.1300smiles.com.au

With respect to gender diversity, the Group has set the following objectives:

- 1. Aim to increase the number of women on the Board of Directors as vacancies arise and circumstances permit;
- 2. aim to increase number of women who hold senior executive positions as vacancies arise and circumstances permit; and
- 3. ensure the opportunity exists for equal gender participation in all levels of professional development programs.

The following table reports the Group's progress towards achieving its gender diversity objectives for points one and two above. In regards to point three, the Group did ensure that an equal opportunity existed for gender participation in all levels of professional development programs during the year. For completeness, as at 30 June 2016 the Company had 267 employees, of which 242 (91%) were female.

Category	Number of women As at 30 June 2016	Number of women As at 30 June 2015	Increase / (decrease)
Board of Directors	-	-	-
Senior Executive	5	5	-

The Board has delegated the responsibility for reviewing and reporting on diversity, specifically gender diversity, to the General Manager.

Environmental regulation

The group is not subject to any significant environmental regulation under Australian Commonwealth or State law.



Indemnification of officers and auditors

During the financial year, the company paid a premium in respect of a contract to insure the directors and executives of the company against a liability to the extent permitted by the Corporations Act 2001. The contract of insurance prohibits disclosure of the nature of liability and the amount of the premium. During or since the end of the financial year, the company has not paid a premium in respect of a contract to insure the auditor of the company or any related entity.

The company has not, during or since the financial year, except to the extent permitted by law, indemnified or agreed to indemnify an officer or auditor of the company or any related entity against a liability incurred by the auditor. The indemnity is limited to liabilities arising out of their duties as officer or auditor of 1300SMILES Limited, and legal costs incurred in defending an action for said liabilities but only to the extent that the liability arises out of conduct in good faith.

Proceedings on behalf of the Company

No person has applied to the Court under section 237 of the Corporations Act 2001 for leave to bring proceedings on behalf of the company, or to intervene in any proceedings to which the company is a party for the purpose of taking responsibility on behalf of the company for all or part of those proceedings.

No proceedings have been brought or intervened in on behalf of the company with leave of the Court under section 237 of the Corporations Act 2001.

Audit services

Effective 8 December 2015, PricewaterhouseCoopers resigned as auditor. PKF Hacketts Audit were engaged as auditor effective on the same day.

Non-audit services

The company may decide to employ the auditor on assignments additional to their statutory audit duties where the auditor's expertise and experience with the company are important.

Details of the amounts paid or payable to the auditor (PKF Hacketts Audit) for audit and non-audit services provided during the year are set out below.

The board of directors has considered the position and are satisfied that the provision of the non-audit services is compatible with the general standard of independence for auditors imposed by the Corporations Act 2001. The directors are satisfied that the provision of non-audit services by the auditor, as set out below, did not compromise the auditor independence requirements of the Corporations Act 2001 for the following reasons:

- All non-audit services have been reviewed by the board of directors to ensure they do not impact the impartiality and objectivity of the auditor;
- None of the services undermine the general principles relating to auditor independence as set out in APES 110 Code of Ethics for Professional Accountants.

During the year the following fees were paid or payable for non-audit services provided by the auditor of the parent entity, its related practices and non-related audit firms:

	2016	2015
	\$	\$
PKF Hacketts		
Tax compliance and consulting services	13,500	-
PricewaterhouseCoopers		
Tax compliance and consulting services	-	14,040



Auditor's independence declaration

A copy of the auditor's independence declaration as required under section 307C of the Corporations Act 2001 is set out on page 21.

Rounding of amounts

The company is of a kind referred to in Class Order 98/100, issued by the Australian Securities and Investments Commission, relating to the 'rounding off' of amounts in the directors' report. Amounts in the directors' report have been rounded off in accordance with that Class Order to the nearest thousand dollars, or in certain cases, to the nearest dollar.

This report is made in accordance with a resolution of directors.

Dr Daryl Holmes Director

Townsville 11 August 2016



AUDITOR'S INDEPENDENCE DECLARATION UNDER SECTION 307C OF THE CORPORATIONS ACT 2001 TO THE DIRECTORS OF 1300SMILES LIMITED AND CONTROLLED ENTITIES

I declare that, to the best of my knowledge and belief, during the year ended 30 June 2016, there have been:

- (a) no contraventions of the auditor independence requirements of the *Corporations Act 2001* in relation to the audit; and
- (b) no contraventions of any applicable code of professional conduct in relation to the audit.

PKF HACKETTS AUDIT

PKF Hackeths

Shaun Lindemann

Partner

Brisbane, 11 August 2016



1300SMILES Limited Corporate Governance Statement 30 June 2016

1300SMILES Limited and the board are committed to achieving and demonstrating the highest standards of corporate governance. 1300SMILES Limited has reviewed its corporate governance practices against the Corporate Governance Principles and Recommendations (3rd edition) published by the ASX Corporate Governance Council.

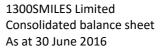
The current corporate governance statement was adopted by the Board effective 1 July 2016. A description of the group's current corporate governance practices is set out in the group's corporate governance statement which can be viewed at https://1300smiles.com.au/corp-governance/



1300SMILES Limited Consolidated statement of comprehensive income As at 30 June 2016

		Consc	Consolidated		
	Note	2016	2015		
		\$'000	\$'000		
Revenue from continuing operations					
Services	5	36,411	36,507		
Other	6	-	45		
Expenses		(2.576)	(2.702)		
Consumables, lab fees and other supplies		(3,576)	(3,703)		
Employee benefits expense	_	(13,289)	(13,835)		
Depreciation and amortisation expense	7	(2,189)	(2,717)		
Property expenses		(2,468)	(2,658)		
Operating expenses		(3,485)	(3,911)		
Corporate and administrative expenses		(489)	(327)		
Finance costs	7	(98)	(30)		
		(25,594)	(27,181)		
Share of net profit / (loss) of associates	16	42	1		
Profit before income tax expense		10,859	9,372		
Income tax expense	8	(3,236)	(2,792)		
Profit after income tax expense for the year attributable					
to the owners of 1300SMILES Limited		7,623	6,580		
Other comprehensive income for the year, net of tax					
Items that may be reclassified to profit or loss		-	-		
Items that will not be reclassified to profit or loss		-	-		
		7,623	6,580		
		-,,	5,555		
Total comprehensive income for the year attributable		7,623	6,580		
to the owners of 1300SMILES Limited		7,023	0,380		
		Cents	Cents		
Earnings per share for profit from continuing					
operations attributable to the ordinary equity holders					
of the company:					
Basic earnings per share	9	32.2	27.8		
Diluted earnings per share	9	32.2	27.8		
Earnings nor share for profit attributable to the					
Earnings per share for profit attributable to the					
ordinary equity holders of the company:	0	22.2	27.0		
Basic earnings per share	9	32.2	27.8		
Diluted earnings per share	9	32.2	27.8		

The above consolidated statement of comprehensive income should be read in conjunction with the accompanying notes.





		Consc	olidated
	Note	2016	2015
		\$'000	\$'000
Assets			
Current Assets			
Cash and cash equivalents	11	7,538	6,284
Trade receivables	12	1,591	1,230
Current tax asset		764	-
Inventories	13	23	26
Other	14	193	771
Total current assets		10,110	8,311
Non-current Assets			
Loans receivable	15	808	485
Investments accounted for using the equity method	16	312	270
Property, plant and equipment	17	8,349	9,721
Intangible assets	18	22,040	21,227
Deferred tax assets	19	-	70
Total non-current assets		31,509	31,773
Total Assets		41,619	40,084
Liabilities			
Current Liabilities			
Trade and other payables	20	5,198	5,605
Current tax liability		-	283
Provisions	21	490	549
Other liabilities	22	137	161
Total current liabilities		5,825	6,598
Non-current Liabilities			
Trade and other payables	20	1,047	1,253
Deferred tax liabilities	19	39	-
Provisions	21	305	296
Other liabilities	22	-	137
Total non-current liabilities		1,391	1,686
Total liabilities		7,216	8,284
Net Assets		34,403	31,800
Equity			
Equity Contributed equity	23	15,501	15,501
Retained profits	23	18,902	16,299
netained profits		10,302	10,299
Total Equity		34,403	31,800

 $\label{thm:conjunction} \textit{The above consolidated balance sheet should be read in conjunction with the accompanying notes.}$



1300SMILES Limited Consolidated statement of changes in equity For the year ending 30 June 2016

	Note	Contributed equity \$'000	Retained profits \$'000	Total equity \$'000
Consolidated				_
Balance at 1 July 2014	-	15,501	13,718	29,219
Profit after income tax expense for the year	.,	-	6,580	6,580
Other comprehensive income for the year, net of ta	х .	<u> </u>	<u> </u>	<u>-</u>
Total comprehensive income for the year		-	6,580	6,580
Transactions with owners in their capacity as owner Dividends paid	s: 10	-	(4,025)	(4,025)
De-recognition of dividends payable	10	-	26	26
Balance at 30 June 2015		15,501	16,299	31,800
Balance at 1 July 2015	-	15,501	16,299	31,800
Profit after income tax expense for the year		-	7,623	7,623
Other comprehensive income for the year, net of ta	Χ .	-	-	<u> </u>
Total comprehensive income for the year Transactions with owners in their capacity as owner	s:	-	7,623	7,623
Dividends paid	10	-	(5,020)	(5,020)
Balance at 30 June 2016	<u>.</u>	15,501	18,902	34,403

The above consolidated statement of changes in equity should be read in conjunction with the accompanying notes.



1300SMILES Limited Consolidated statement of cash flows For the year ending 30 June 2016

	Co		onsolidated	
	Note	2016	2015	
		\$'000	\$'000	
Cash flows from operating activities				
Receipts from customers (inclusive of GST)		38,970	38,978	
Payments to suppliers and employees (inclusive of GST)		(27,357)	(27,681)	
		11,614	11,297	
Insurance claims refunds and other income		-	45	
Interest received		229	112	
Interest and other finance costs paid		(98)	(82)	
Income taxes paid		(4,176)	(2,670)	
Net cash from operating activities	34	7,569	8,702	
Cash flows from investing activities				
Investments in share loans and other loans		(468)	(303)	
Repayment of share loans and other loans		804	1,714	
Proceeds from sale of assets		525	236	
Payments for property, plant and equipment	17	(593)	(571)	
Payments for intangible assets	18	(401)	(434)	
Payment of deferred and contingent consideration	10	(161)	(430)	
Payment for purchase of businesses, net of cash acquired	31	(1,000)	-	
Net cash used in investing activities		(1,294)	212	
Net cash used in investing activities		(1,234)	212	
Cash flows from financing activities				
Dividends paid		(5,020)	(3,999)	
Net cash used in financing activities		(5,020)	(3,999)	
Net decrease in cash and cash equivalents		1,255	4,915	
Cash and cash equivalents at the beginning of the financial year		6,284	1,369	
Cash and cash equivalents at the end of the financial year	11	7,539	6,284	

The above consolidated statement of cash flows should be read in conjunction with the accompanying notes.

1300SMILES Limited Notes to the financial statements For the year ending 30 June 2016

Note 1. Corporate information

The financial report of 1300SMILES Limited and its wholly owned subsidiary (together, the group) was authorised for issue in accordance with a resolution of directors on 11 August 2016. The directors have the power to amend and reissue the financial reporting. 1300SMILES Limited is a for profit company limited by shares, incorporated and domiciled in Australia, whose shares are publicly traded on the Australian Stock Exchange. The nature of the operations and principal activities of the group are described in the Directors' Report. The financial report is presented in Australian dollars.

Note 2. Summary of significant accounting policies

This note provides a list of all significant accounting policies adopted in the preparation of these consolidated financial statements. These policies have been consistently applied to all the years presented, unless otherwise stated. The financial statements are for the group consisting of 1300SMILES Limited and its subsidiaries.

Except for cash flow information, the financial statements have been prepared on an accruals basis and are based on historical costs, modified, where applicable, by the measurement at fair value of selected non-current assets, financial assets and financial liabilities.

Basis of preparation

These general purpose financial statements have been prepared in accordance with Australian Accounting Standards and Interpretations issued by the Australian Accounting Standards Board and the *Corporations Act 2001*. 1300SMILES Limited is a for-profit entity for the purpose of preparing the financial statements.

Compliance with IFRS

The consolidated financial statements of the 1300SMILES Limited group also comply with International Financial Reporting Standards (IFRS) as issued by the International Accounting Standards Board (IASB).

New and amended standards adopted by the group

The group has made no adoptions of standards or amendments for the first time for their annual reporting period commencing 1 July 2015.

New standards and interpretations not yet adopted

Certain new accounting standards and interpretations have been published that are not mandatory for 30 June 2016 reporting periods and have not been early adopted by the group. The group's assessment of the impact of these new standards and interpretations is set out below.



Note 2. Summary of significant accounting policies (continued)

New standards and interpretations not yet adopted

Title of	Nature of change	Impact	Mandatory
standard			application date / Date of adoption by group
AASB 9 Financial Instruments	AASB 9 addresses the classification, measurement and derecognition of financial assets and financial liabilities and introduces new rules for hedge accounting. In December 2014, the AASB made further changes to the classification and measurement rules and also introduced a new impairment model. These latest amendments now complete the new financial instruments standard.	The group no longer expects any impact from the new classification, measurement and derecognition rules on the group's financial assets and financial liabilities, as the new requirements only affect the accounting for financial liabilities that are designated at fair value through profit or loss and the group does not have any such liabilities. The group has not yet assessed how its own impairment provisions would be affected by the new rules, and it has not yet decided whether it should adopt AASB 9 before its mandatory date.	Must be applied for financial years commencing on or after 1 January 2018. Based on the transitional provisions in the completed IFRS 9, early adoption in phases was only permitted for annual reporting periods beginning before 1 February 2015. After that date, the new rules must be adopted in their entirety.
AASB 15 Revenue from Contracts with Customers	The AASB has issued a new standard for the recognition of revenue. This will replace AASB 118 which covers contracts for goods and services. The new standard is based on the principle that revenue is recognised when control of a good or service transfers to a customer; so the notion of control replaces the existing notion of risks and rewards.	At this stage, the group is not able to estimate the impact of the new rules on the group's financial statements. The group will make more detailed assessments of the impact over the next twelve months. The standard permits a modified retrospective approach for the adoption. Under this approach entities will recognise transitional adjustments in retained earnings on the date of initial application (eg 1 July 2017), ie without restating the comparative period. They will only need to apply the new rules to contracts that are not completed as of the date of initial application.	Mandatory for financial years commencing on or after 1 January 2017. Expected date of adoption by the group: 1 July 2017.



Note 2. Summary of significant accounting policies (continued)

New standards and interpretations not yet adopted

Title of standard	Nature of change	Impact	Mandatory application date / Date of adoption by group
AASB 16 Leases	The AASB has issued a new standard for the recognition of leases. This will replace AASB 117: Leases. The new standard introduces a single lessee accounting model that no longer requires leases to be classified as operating or financing. Other major changes include, the recognition of a right-to-use asset and liability, depreciation of right-to-use assets in line with AASB 116: Property Plant and Equipment, variable lease payments that depend on an index or rate are included in the initial measurement of lease liability, option for lessee to not separate non-lease components and account for all components as a lease, and additional disclosure requirements.	At this stage, the group is not able to estimate the impact of the new rules on the group's financial statements. The group will make more detailed assessments of the impact over the next twelve months. The transitional provisions of the standard allow a lessee to either retrospectively apply the standard to comparatives or recognize the cumulative effect of retrospective application as an adjustment to opening equity on the date of initial application.	Must be applied for financial years commencing on or after 1 January 2019. Expected date of adoption by the group: 1 July 2019.

There are no other standards that are not yet effective and that would be expected to have a material impact on the entity in the current or future reporting periods and on foreseeable future transactions.

Critical accounting estimates

The preparation of the financial statements requires the use of certain critical accounting estimates. It also requires management to exercise its judgement in the process of applying the group's accounting policies. The areas involving a higher degree of judgement or complexity, or areas where assumptions and estimates are significant to the financial statements are disclosed in note 3.



1300SMILES Limited Notes to the financial statements For the year ending 30 June 2016

Note 2. Summary of significant accounting policies (continued)

Principles of consolidation

(i) Subsidiaries

Subsidiaries are all entities (including structured entities) over which the group has control. The group controls an entity when the group is exposed to, or has rights to, variable returns from its involvement with the entity and has the ability to affect those returns through its power to direct the activities of the entity.

Subsidiaries are fully consolidated from the date on which control is transferred to the group. They are deconsolidated from the date that control ceases.

The acquisition method of accounting is used to account for business combinations by the group (refer to note 31).

Intercompany transactions, balances and unrealised gains on transactions between group companies are eliminated. Unrealised losses are also eliminated unless the transaction provides evidence of an impairment of the transferred asset. Accounting policies of subsidiaries have been changed where necessary to ensure consistency with the policies adopted by the group.

Non-controlling interests in the results and equity of subsidiaries are shown separately in the consolidated income statement, statement of comprehensive income, statement of changes in equity and balance sheet respectively.

(ii) Joint arrangements

Joint venture entities

Interests in joint ventures are accounted for using the equity method, after initially being recognised at cost in the consolidated balance sheet. Under the equity method, the interests are initially recognised in the consolidated balance sheet at cost and adjusted thereafter to recognise the group's share of the post-acquisition profits or losses and movements in other comprehensive income in profit or loss and other comprehensive income respectively.

When the group's share of losses in a joint venture equals or exceeds its interests in the joint ventures (which includes any long-term interests that, in substance, form part of the group's net investment in the joint ventures), the group does not recognise further losses, unless it has incurred obligations or made payments on behalf of the joint ventures.

Unrealised gains on transactions between the group and its joint ventures are eliminated to the extent of the group's interest in the joint ventures. Unrealised losses are also eliminated unless the transaction provides evidence of an impairment of the asset transferred. Accounting policies of the joint ventures have been changed where necessary, to ensure consistency with the policies adopted by the group.



Note 2. Summary of significant accounting policies (continued)

Principles of consolidation

(iii) Changes in ownership interests

The group treats transactions with non-controlling interests that do not result in a loss of control as transactions with equity owners of the group. A change in ownership interest results in an adjustment between the carrying amounts of the controlling and non-controlling interests to reflect their relative interests in the subsidiary. Any difference between the amount of the adjustment to non-controlling interests and any consideration paid or received is recognised in a separate reserve within equity attributable to owners of 1300SMILES Limited.

When the group ceases to consolidate or equity account for an investment because of a loss of control, joint control or significant influence, any retained interest in the entity is remeasured to its fair value with the change in carrying amount recognised in profit or loss. This fair value becomes the initial carrying amount for the purposes of subsequently accounting for the retained interest as an associate, joint venture or financial asset. In addition, any amounts previously recognised in other comprehensive income in respect of that entity are accounted for as if the group had directly disposed of the related assets or liabilities. This may mean that amounts previously recognised in other comprehensive income are reclassified to profit or loss.

If the ownership interest in a joint venture or an associate is reduced but joint control or significant influence is retained, only a proportionate share of the amounts previously recognised in other comprehensive income are reclassified to profit or loss where appropriate.

Operating segments

Operating segments are presented using the 'management approach', where the information presented is on the same basis as the internal reports provided to the Chief Operating Decision Makers ('CODM') - being the Board of Directors. The CODM is responsible for the allocation of resources to operating segments and assessing their performance.

Revenue recognition

Revenue is measured at the fair value of the consideration received or receivable. The group recognises revenue when the amount of revenue can be reliably measured, it is probable that future economic benefits will flow to the entity and specific criteria have been met for each of the group's activities as described below. The group bases its estimates on historical results, taking into consideration the type of customer, the type of transaction and the specifics of each arrangement.

Revenue is recognised on the following basis:

Rendering of services

Revenue from dental services and service fees from contract dentists is recognised upon the performance of services.

Interest revenue

Interest revenue is recognised as interest accrues using the effective interest method. This is a method of calculating the amortised cost of a financial asset and allocating the interest income over the relevant period using the effective interest rate, which is the rate that exactly discounts estimated future cash receipts through the expected life of the financial asset to the net carrying amount of the financial asset.



1300SMILES Limited Notes to the financial statements For the year ending 30 June 2016

Note 2. Summary of significant accounting policies (continued)

Revenue recognition

Membership and treatment plans

Membership and treatment plan revenue is recognised on an accrual basis, whereby revenue is recognised when the service is rendered. In the circumstance whereby at the end of month 6 of the 12 month membership period, no service has been rendered, revenue will be recognised.

Other membership and treatment plans

Membership and treatment plan revenue is recognised on an accrual basis, whereby revenue is recognised when the service is rendered.

Other revenue

Other revenue is recognised when it is received or when the right to receive payment is established.

Income tax

The income tax expense or revenue for the period is the tax payable on the current period's taxable income based on the applicable income tax rate for each jurisdiction adjusted by changes in deferred tax assets and liabilities attributable to temporary differences and to unused tax losses.

The current income tax charge is calculated on the basis of the tax laws enacted or substantively enacted at the end of the reporting period in the countries where the company's subsidiaries and associates operate and generate taxable income. Management periodically evaluates positions taken in tax returns with respect to situations in which applicable tax regulation is subject to interpretation. It establishes provisions where appropriate on the basis of amounts expected to be paid to the tax authorities.

Deferred income tax is provided in full, using the liability method, on temporary differences arising between the tax bases of assets and liabilities and their carrying amounts in the consolidated financial statements. However, deferred tax liabilities are not recognised if they arise from the initial recognition of goodwill. Deferred income tax is also not accounted for if it arises from initial recognition of an asset or liability in a transaction other than a business combination that at the time of the transaction affects neither accounting nor taxable profit or loss. Deferred income tax is determined using tax rates (and laws) that have been enacted or substantially enacted by the end of the reporting period and are expected to apply when the related deferred income tax asset is realised or the deferred income tax liability is settled.

Deferred tax assets are recognised only if it is probable that future taxable amounts will be available to utilise those temporary differences and losses.

Deferred tax assets and liabilities are offset when there is a legally enforceable right to offset current tax assets and liabilities and when the deferred tax balances relate to the same taxation authority. Current tax assets and tax liabilities are offset where the entity has a legally enforceable right to offset and intends either to settle on a net basis, or to realise the asset and settle the liability simultaneously.

1300SMILES Limited and its wholly-owned Australian controlled entity have implemented the tax consolidation legislation. As a consequence, these entities are taxed as a single entity and the deferred tax assets and liabilities of these entities are set off in the consolidated financial statements.

Current and deferred tax is recognised in profit or loss, except to the extent that it relates to items recognised in other comprehensive income or directly in equity. In this case, the tax is also recognised in other comprehensive income or directly in equity, respectively.



Note 2. Summary of significant accounting policies (continued)

Business combinations

The acquisition method of accounting is used to account for all business combinations, regardless of whether equity instruments or other assets are acquired. The consideration transferred for the acquisition of a subsidiary comprises the:

- Fair values of the assets transferred
- Liabilities incurred to the former owners of the acquired business
- Equity interests issued by the group
- Fair value of any asset or liability resulting from a contingent consideration arrangement, and
- Fair value of any pre-existing equity interest in the subsidiary.

Identifiable assets acquired and liabilities and contingent liabilities assumed in a business combination are, with limited exceptions, measured initially at their fair values at the acquisition date. The group recognises any non-controlling interest in the acquired entity on an acquisition-by-acquisition basis either at fair value or at the non-controlling interest's proportionate share of the acquired entity's net identifiable assets.

Acquisition-related costs are expensed as incurred.

The excess of the

- Consideration transferred,
- Amount of any non-controlling interest in the acquired entity, and
- Acquisition date fair value of any previous equity interest in the acquired entity,

over the fair value of the net identifiable assets acquired is recorded as goodwill. If those amounts are less than the fair value of the net identifiable assets of the subsidiary acquired, the difference is recognised directly in profit or loss as a bargain purchase.

Where settlement of any part of cash consideration is deferred, the amounts payable in the future are discounted to their present value as at the date of exchange. The discount rate used is the entity's incremental borrowing rate, being the rate at which a similar borrowing could be obtained from an independent financier under comparable terms and conditions.

Contingent consideration is classified either as equity or a financial liability. Amounts classified as a financial liability are subsequently remeasured to fair value with changes in fair value recognised in profit or loss.

If the business combination is achieved in stages, the acquisition date carrying value of the acquirer's previously held equity interest in the acquire is remeasured to fair value at the acquisition date. Any gains or losses arising from such remeasurement are recognised in profit or loss.

Business combinations are initially accounted for on a provisional basis. The acquirer retrospectively adjusts the provisional amounts recognised and also recognises additional assets or liabilities during the measurement period, based on new information obtained about the facts and circumstances that existed at the acquisition date. The measurement period ends on either the earlier of (i) 12 months from the date of the acquisition or (ii) when the acquirer receives all the information possible to determine fair value.



Note 2. Summary of significant accounting policies (continued)

Impairment of assets

Goodwill and intangible assets that have an indefinite useful life are not subject to amortisation and are tested annually for impairment, or more frequently if events or changes in circumstances indicate that they might be impaired. Other assets are tested for impairment whenever events or changes in circumstances indicate that the carrying amount may not be recoverable. An impairment loss is recognised for the amount by which the asset's carrying amount exceeds its recoverable amount. The recoverable amount is the higher of an asset's fair value less costs of disposal and value in use. For the purposes of assessing impairment, assets are grouped at the lowest levels for which there are separately identifiable cash inflows which are largely independent of the cash inflows from other assets or groups of assets (cash-generating units). Non-financial assets other than goodwill that suffered an impairment are reviewed for possible reversal of the impairment at the end of each reporting period.

Cash and cash equivalents

For the purpose of presentation in the statement of cash flows, cash and cash equivalents includes cash on hand, deposits held at call with financial institutions, other short-term, highly liquid investments with original maturities of three months or less that are readily convertible to known amounts of cash and which are subject to an insignificant risk of changes in value, and bank overdrafts. Bank overdrafts are shown within borrowings in current liabilities in the balance sheet.

Trade receivables

Trade receivables are initially recognised at fair value and subsequently measured at amortised cost using the effective interest method, less any provision for impairment. Trade receivables are generally due for settlement within 30 days.

Collectability of trade receivables is reviewed on an ongoing basis. Debts which are known to be uncollectable are written off by reducing the carrying amount directly. A provision for impairment of trade receivables is raised when there is objective evidence that the group will not be able to collect all amounts due according to the original terms of the receivables. Significant financial difficulties of the debtor, probability that the debtor will enter bankruptcy or financial reorganisation and default or delinquency in payments (more than 60 days overdue) are considered indicators that the trade receivable may be impaired. The amount of the impairment allowance is the difference between the asset's carrying amount and the present value of estimated future cash flows, discounted at the original effective interest rate. Cash flows relating to short-term receivables are not discounted if the effect of discounting is immaterial. Some receivables are not collected within 60 days and are generally considered collectable in full by the Board.

Inventories

Inventories are measured at the lower of cost and net realisable value.

Financial assets

Financial assets are measured at either amortised cost or fair value depending on their classification. Classification is determined based on the purpose of the acquisition and subsequent reclassification to other categories is restricted.

Financial assets are derecognised when the rights to receive cash flows from the financial assets have expired or have been transferred and the group has transferred substantially all the risks and rewards of ownership.



Note 2. Summary of significant accounting policies (continued)

Financial assets

Loans and receivables

Loans and receivables are non-derivative financial assets with fixed or determinable payments that are not quoted in an active market. They are carried at amortised cost using the effective interest rate method. Gains and losses are recognised in profit or loss when the asset is derecognised or impaired.

Impairment of financial assets

The group assesses at the end of each reporting period whether there is any objective evidence that a financial asset or group of financial assets is impaired. Objective evidence includes significant financial difficulty of the issuer or obligor; a breach of contract such as default or delinquency in payments; the lender granting to a borrower concessions due to economic or legal reasons that the lender would not otherwise do; it becomes probable that the borrower will enter bankruptcy or other financial reorganisation; the disappearance of an active market for the financial asset; or observable data indicating that there is a measurable decrease in estimated future cash flows.

Property, plant and equipment

Property, plant and equipment is stated at historical cost less accumulated depreciation and impairment. Historical cost includes expenditure that is directly attributable to the acquisition of the items.

Depreciation is calculated using either the diminishing value or prime cost method to allocate the cost of property, plant and equipment, net of their residual values, over their estimated useful lives. Depreciation on leasehold improvements is calculated using the straight line method to allocate the cost of the asset over the shorter period of the life of the asset or the lease term as follows:

Plant and equipment 3 to 15 years Leasehold improvements 3 to 15 years

The residual values, useful lives and depreciation methods are reviewed, and adjusted if appropriate, at each reporting date.

An item of property, plant and equipment is derecognised upon disposal or when there is no future economic benefit to the group. Gains and losses between the carrying amount and the disposal proceeds are taken to profit or loss.

Leases

The determination of whether an arrangement is or contains a lease is based on the substance of the arrangement and requires an assessment of whether the fulfilment of the arrangement is dependent on the use of a specific asset or assets and the arrangement conveys a right to use the asset.

A distinction is made between finance leases, which effectively transfer from the lessor to the lessee substantially all the risks and benefits incidental to ownership of leased assets, and operating leases, under which the lessor effectively retains substantially all such risks and benefits.

Operating lease payments, net of any incentives received from the lessor, are charged to profit or loss on a straight-line basis over the term of the lease.

Note 2. Summary of significant accounting policies (continued)

Intangible assets

Goodwill

Goodwill on acquisitions of subsidiaries is included in intangible assets. Goodwill is not amortised but it is tested for impairment annually, or more frequently if events or changes in circumstances indicate that it might be impaired, and is carried at cost less accumulated impairment losses. Gains and losses on the disposal of an entity include the carrying amount of goodwill relating to the entity sold.

Goodwill is allocated to cash-generating units for the purpose of impairment testing. The allocation is made to those cash-generating units or groups of cash-generating units that are expected to benefit from the business combination in which the goodwill arose. The units or groups of units are identified at the lowest level at which goodwill is monitored for internal management purposes.

Intellectual property

Intellectual property has a finite useful life and is carried at cost less accumulated amortisation and impairment losses. Amortisation is calculated using the straight-line method to allocate cost of the intellectual property over the estimated useful life of the intellectual property which is 16.5 years.

Future maintainable revenue stream

Future maintainable revenue stream is patient acquisition costs and is carried at cost less accumulated amortisation and impairment losses. Amortisation is calculated using the straight-line method to allocate cost of the future maintainable revenue stream over the estimated useful life, which is 5 to 10 years.

Software

Costs associated with maintaining software programmes are recognised as an expense as incurred. Development costs that are directly attributable to the design and testing of identifiable and unique software products controlled by the group are recognised as intangible assets when the following criteria are met:

- It is technically feasible to complete the software so that it will be available for use
- Management intends to complete the software and use or sell it
- There is an ability to use or sell the software
- It can be demonstrated how the software will generate probable future economic benefits
- Adequate technical, financial and other resources to complete the development and to use or sell the software are available, and
- The expenditure attributable to the software during its development can be reliably measured.

Directly attributable costs that are capitalised as part of the software include employee costs and an appropriate portion of relevant overheads.

Capitalised development costs are recorded as intangible assets and amortised from the point at which the asset is ready for use.



Note 2. Summary of significant accounting policies (continued)

Trade and other payables

These amounts represent liabilities for goods and services provided to the group prior to the end of financial year which are unpaid. The amounts are unsecured and are usually paid within 30 days of recognition. Trade and other payables are presented as current liabilities unless payment is not due within 12 months after the reporting period. They are recognised initially at their fair value and subsequently measured at amortised cost using the effective interest method.

Borrowings

Borrowings are initially recognised at fair value, net of transaction costs incurred. Borrowings are subsequently measured at amortised cost. Any difference between the proceeds (net of transaction costs) and the redemption amount is recognised in profit or loss over the period of the borrowings using the effective interest method. Fees paid on the establishment of loan facilities are recognised as transaction costs of the loan to the extent that it is probable that some or all of the facility will be drawn down. In this case, the fee is deferred until the draw down occurs. To the extent there is no evidence that it is probable that some or all of the facility will be drawn down, the fee is capitalised as a prepayment for liquidity services and amortised over the period of the facility to which it relates.

Borrowings are removed from the balance sheet when the obligation specified in the contract is discharged, cancelled or expired. The difference between the carrying amount of a financial liability that has been extinguished or transferred to another party and the consideration paid, including any non-cash assets transferred or liabilities assumed, is recognised in profit or loss as other income or finance costs.

Where the terms of a financial liability are renegotiated and the entity issues equity instruments to a creditor to extinguish all or part of the liability (debt for equity swap), a gain or loss is recognised in profit or loss, which is measured as the difference between the carrying amount of the financial liability and the fair value of the equity instruments issued.

Borrowings are classified as current liabilities unless the group has an unconditional right to defer settlement of the liability for at least 12 months after the reporting period.

Finance costs

General and specific borrowing costs that are directly attributable to the acquisition, construction or production of a qualifying asset are capitalised during the period of time that is required to complete and prepare the asset for its intended use or sale. Qualifying assets are assets that necessarily take a substantial period of time to get ready for their intended use or sale. Investment income earned on the temporary investment of specific borrowings pending their expenditure on qualifying assets is deducted from the borrowing costs eligible for capitalisation. Other borrowing costs are expensed in the period in which they are incurred.

Note 2. Summary of significant accounting policies (continued)

Provisions

Provisions for legal claims and make good obligations are recognised when the group has a present legal or constructive obligation as a result of past events, it is probable that an outflow of resources will be required to settle the obligation and the amount can be reliably estimated. Provisions are not recognised for future operating losses.

Where there are a number of similar obligations, the likelihood that an outflow will be required in settlement is determined by considering the class of obligations as a whole. A provision is recognised even if the likelihood of an outflow with respect to any one item included in the same class of obligations may be small.

Provisions are measured at the present value of management's best estimate of the expenditure required to settle the present obligation at the end of the reporting period. The discount rate used to determine the present value is a pre-tax rate that reflects current market assessments of the time value of money and the risks specific to the liability. The increase in the provision due to the passage of time is recognised as interest expense.

Employee benefits

Short-term obligations

Liabilities for wages and salaries, including non-monetary benefits and accumulating sick leave that are expected to be settled wholly within 12 months after the end of the period in which the employees render the related service are recognised in respect of employees' services up to the end of the reporting period and are measured at the amounts expected to be paid when the liabilities are settled. The liabilities are presented as current employee benefit obligations in the balance sheet.

Other long-term employee benefit obligations

The liabilities for long service leave and annual leave are not expected to be settled wholly within 12 months after the end of the period in which the employees render the related service. They are therefore recognised in the provision for employee benefits and measured as the present value of expected future payments to be made in respect of services provided by employees up to the end of the reporting period using the projected unit credit method. Consideration is given to expected future wage and salary levels, experience of employee departures and periods of service. Expected future payments are discounted using market yields at the end of the reporting period of corporate bonds with terms and currencies that match, as closely as possible, the estimated future cash outflows. Re-measurements as a result of experience adjustments and changes in actuarial assumptions are recognised in profit or loss.

The obligations are presented as current liabilities in the balance sheet if the entity does not have an unconditional right to defer settlement for at least twelve months after the reporting period, regardless of when the actual settlement is expected to occur.

Bonus plans

The group recognises a liability and an expense for bonuses based on a formula that takes into consideration key performance criteria. The group recognises a payable where contractually obliged or where there is a past practice that has created a constructive obligation.



Note 2. Summary of significant accounting policies (continued)

Employee benefits

Termination benefits

Termination benefits are payable when employment is terminated before the normal retirement date, or when an employee accepts voluntary redundancy in exchange for these benefits. The group recognises termination benefits at the earlier of the following dates: (a) when the group can no longer withdraw the offer of those benefits; and (b) when the entity recognises costs for a restructuring that is within the scope of AASB 137 and involves the payment of terminations benefits. In the case of an offer made to encourage voluntary redundancy, the termination benefits are measured based on the number of employees expected to accept the offer. Benefits falling due more than 12 months after the end of the reporting period are discounted to present value.

Contributed equity

Ordinary shares are classified as equity.

Incremental costs directly attributable to the issue of new shares or options are shown in equity as a deduction, net of tax, from the proceeds.

Dividends

Dividends are recognised when declared during the financial year and no longer at the discretion of the Company.

Earnings per share

Basic earnings per share

Basic earnings per share is calculated by dividing the profit attributable to the owners of 1300SMILES Limited, excluding any costs of servicing equity other than ordinary shares, by the weighted average number of ordinary shares outstanding during the financial year, adjusted for bonus elements in ordinary shares issued during the financial year.

Diluted earnings per share

Diluted earnings per share adjusts the figures used in the determination of basic earnings per share to take into account the after income tax effect of interest and other financing costs associated with dilutive potential ordinary shares and the weighted average number of shares assumed to have been issued for no consideration in relation to dilutive potential ordinary shares.

Goods and services tax (GST)

Revenues, expenses and assets are recognised net of the amount of associated GST, unless the GST incurred is not recoverable from the tax authority. In this case it is recognised as part of the cost of the acquisition of the asset or as part of the expense.

Receivables and payables are stated inclusive of the amount of GST receivable or payable. The net amount of GST recoverable from, or payable to, the tax authority is included in other receivables or other payables in the statement of financial position.

Cash flows are presented on a gross basis. The GST components of cash flows arising from investing or financing activities which are recoverable from, or payable to the tax authority, are presented as operating cash flows.

Commitments and contingencies are disclosed net of the amount of GST recoverable from, or payable to, the tax authority.

Note 2. Summary of significant accounting policies (continued)

Rounding of amounts

The company is of a kind referred to in Class Order 98/100, issued by the Australian Securities and Investments Commission, relating to the 'rounding off' of amounts in the financial statements. Amounts in the financial statements have been rounded off in accordance with that Class Order to the nearest thousand dollars, or in certain cases, the nearest dollar.

Parent entity financial information

The financial information for the parent entity, 1300SMILES Limited, disclosed in note 30 has been prepared on the same basis as the consolidated financial statements, except as set out below.

Investment in subsidiaries, associates and joint venture entities

Investments in subsidiaries, associates and joint venture entities are accounted for at cost in the financial statements of 1300SMILES Limited. Dividends received from associates are recognised in the parent entity's profit or loss when its right to receive the dividend is established.

Tax consolidation legislation

1300SMILES Limited and its wholly-owned subsidiary decided to implement the tax consolidated legislation in the year ended 30 June 2014 effective from 20 May 2014. As a consequence, all members of the tax consolidated group are taxed as a single entity. The head company within the tax-consolidated group is 1300SMILES Limited.

Comparative Amendments

Some account classifications have changed in the current year and in order to improve the accuracy of presentation, comparative figures have also been reclassified for consistency.

Note 3. Critical accounting judgements, estimates and assumptions

The preparation of the financial statements requires management to make judgements, estimates and assumptions that affect the reported amounts in the financial statements. Management continually evaluates its judgements and estimates in relation to assets, liabilities, contingent liabilities, revenue and expenses. Management bases its judgements, estimates and assumptions on historical experience and on other various factors, including expectations of future events which management believes to be reasonable under the circumstances. The resulting accounting judgements and estimates will seldom equal the related actual results. The judgements, estimates and assumptions that have a significant risk of causing a material adjustment to the carrying amounts of assets and liabilities within the next financial year are discussed below.

Business combinations

The acquisition of businesses requires the identification of net assets acquired, including any identifiable intangible assets, and an assessment of their fair value. Judgement is required in determining whether intangible assets are identifiable in the acquisition of dental practices. No intangible assets are identifiable as there are no such assets that are either separable from the business or arise from contractual or other legal rights.

Management estimates the fair value of the tangible assets acquired. The group uses its judgement to select a variety of methods and make assumptions based mainly on market conditions existing at the time of the business combination.

Goodwill

The group tests annually, or more frequently if events or changes in circumstances indicate impairment, whether goodwill has suffered any impairment, in accordance with the accounting policy stated in note 2. The recoverable amounts of cash-generating units have been determined based on value-in-use calculations. These calculations require the use of assumptions, including estimated discount rates based on the current cost of capital, and growth rates of the estimated future cash flows. Refer to note 18 for further information.

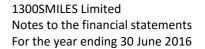
Note 4. Operating segments

Identification of reportable operating segments

Operating segments have been determined on the basis of reports reviewed by the board of directors (who are identified as the chief operating decision makers). The board considers the business from a geographic perspective and assess performance and allocate resources on this basis.

Each reporting segment derives revenue from dental services of \$11,502,000 (2015: \$13,678,000) and dental management services of \$24,220,000 (2015: \$22,450,000) within a particular geographic area. The operating segments are aggregated into the one reportable segment as the long term financial performance and economic characteristics of the operating segments are similar.

The financial results from this reportable segment are equivalent to the financial statements of the group as a whole.





	Consolidated	
	2016	2015
	\$'000	\$'000
Note 5. Revenue		
Sales revenue		25.420
Service fees	35,722	36,128
Other revenue		
Interest	229	149
Other revenue	460	230
_	689	379
Revenue	36,411	36,507
Note 6. Other income Other income		45
- Citier income	<u> </u>	43
		olidated
	2016	2015
	\$'000	\$'000
Note 7. Expenses Profit before income tax includes the following specific expenses: Depreciation		
Leasehold improvements	289	582
Plant and equipment	1,439	1,670
Total depreciation	1,728	2,252
Amortisation		
Software	120	154
Intellectual property	46	47
Other	295	264
	461	465
Finance costs		
Interest and finance charges paid/payable	98	30
Rental expense relating to operating leases		
Minimum lease payments	2,023	2,344
Defined contribution superannuation expense	842	890
Net loss on sale of non-current assets	-	53
Gain on de-recognition of contingent consideration	-	(108)



	Consolidated	
	2016	2015
	\$'000	\$'000
Note 8. Income tax expense		
Income tax expense	2 422	2 200
Current tax	3,133	2,389
Deferred tax	109	403
Under/(over) provision in prior years	(6)	
Aggregate income tax expense	3,236	2,792
Deferred tax included in income tax expense comprises:		
Increase in deferred tax assets	109	403
Increase in deferred tax assets (note 19)	109	403
Numerical reconciliation of income tax expense to prima facie		
tax payable		
Profit before income tax expense	10,859	9,372
Tax at the Australian tax rate of 30% (2015: 30%)	3,258	2,812
Tax effect of amounts which are not deductible (taxable) in	0,200	2,012
calculating taxable income:	-	_
Entertainment	11	11
Share of net profit of associates	-	(1)
De-recognition of contingent consideration	-	(33)
Other	(27)	3
	3,242	2,792
Adjustments for current tax of prior periods	(6)	-
Income tax expense	3,236	2,792

Note 9. Earnings per share

The following reflects the income and share data used in the basic and diluted earnings per share computations:

	2016 \$'000	2015 \$'000
Net profit attributable to ordinary equity holders	7,623	6,580
	2016	2015
	Number of Shares	
Weighted number of ordinary shares for basic earnings per		
share	23,678,384	23,678,384
Earnings per share	32.2	27.8
Diluted earnings per share	32.2	27.8



	Consoli	Consolidated	
	2016	2015	
	\$'000	\$'000	
Note 10. Dividends			
Final dividend for the year ended 30 June 2015 of 10.2 cents			
(2014: 8.0 cents) per ordinary share paid on 16 October 2015			
fully franked based on a tax rate of 30%	2,415	1,894	
Interim dividend for the half year ended 31 December 2015 of			
11.0 cents (2014: 9.0 cents) per ordinary share paid on 18			
March 2016 fully franked based on a tax rate of 30%	2,605	2,131	
	5,020	4,025	
	3,020	7,023	

Since the end of the financial year, the Directors declared, for the year ended 30 June 2016, a final fully franked ordinary share dividend of 11.5 cents (\$2,723,014) which is payable on 29 September 2016.

	Consolidated	
	2016	2015
	\$'000	\$'000
Franking credits available for subsequent financial years based		
on a tax rate of 30%	8,982	6,724

The above amounts represent the balance of the franking account as at the end of the financial year, adjusted for:

- franking credits that will arise from the payment of the amount of the provision for income tax at the reporting date;
- franking debits that will arise from the payment of dividends recognised as a liability at the reporting date; and
- franking credits that will arise from the receipt of dividends recognised as receivables at the reporting date.

The impact on the franking account of the dividend recommended by the directors since the end of the reporting period, but not recognised as a liability at the reporting date, will be a reduction in the franking account of \$1,167,000 (2015 - \$1,035,084).

	Consol	Consolidated	
	2016 \$'000	2015 \$'000	
Note 11. Cash and cash equivalents			
Cash on hand	6	6	
Cash at bank	7,532	6,278	
	7,538	6,284	

Consolidated



Note 11. Cash and cash equivalents (continued)

Classification as cash equivalents

Term deposits are presented as cash equivalents if they have maturity of three months or less from the date of acquisition and are repayable with 24 hours' notice with no loss of interest. See note 2 for the group's other accounting policies on cash and cash equivalents.

	Consolidated		
	2016 \$'000	2015 \$'000	
Note 12. Trade receivables			
Trade receivables	1310	535	
Membership and treatment plan receivables *	296	746	
Provision for doubtful debts	(15)	(51)	
	1,591	1,230	

^{*}Membership and treatment plan receivables are recognised in the accounting period in which the dental services are provided. The instalments receivable under these plans are allocated over pre-specified time periods usually twelve months. At 30 June 2016, receivables balance is inclusive of payments received but not yet applied to outstanding invoices (30 June 2015 receivables was exclusive of unapplied payments).

Impairment of receivables

The group has recognised a provision for doubtful debts in respect of impairment of receivables in the current year, however this was not recognised in the prior years.

Past due receivables

Customers with balances past due amount to \$142,000 as at 30 June 2016 (\$220,000 as at 30 June 2015). These past due debtors were all 1 to 3 months overdue.

	Conso	lidated
	2016	2015
	\$'000	\$'000
Note 13. Inventories		
Current assets		
Stock on hand	23	26
Stock off fiand		20
	Conso	lidated
	2016	2015
	\$'000	\$'000
Note 14. Other assets		
Current assets		
Prepayments	171	132
Share loan principal	-	605
Share loan interest	-	32
Other current assets	2	2
Interest receivable	20	-
	193	771



	Consol	idated
	2016 \$'000	2015 \$'000
Note 15. Loans receivable		
Share loan principal	344	110
Share loan interest	25	14
Other loans receivable	439	361
	808	485

Ordinary share loans were made pursuant to a company loan funded program to incentivise consultants, contractors and executive management. Shares are held in voluntary escrow. The voluntary escrow is progressively released over a six year period. The loans are full recourse and repayable 13 months after the company makes a call on the borrowers. The loans are secured by lien over the shares acquired from proceeds of the share loan. In the event the borrowers sell any shares, a proportionate percentage of the outstanding loan is required to be repaid. Interest on loans is charged on a commercial basis.

Note 16. Joint arrangements

Dental Members Australia Pty Ltd ('DMA') has share capital consisting solely of ordinary shares which are held directly by the group. The proportion of ownership interest is the same as the proportion of voting rights held. The key decisions of the governing body of DMA require unanimous consent from all shareholders and accordingly the investment is classified as a joint venture. The information disclosed reflects the amounts presented in the financial statements of the joint venture and not the group's share of those amounts. They have been amended to reflect adjustments made by the group when using the equity method, including modifications for differences in accounting policy and fair value adjustments.



Note 16. Joint arrangements (continued)

The group's share of profit from its equity accounted investment for the year was \$42,000 (2015: \$1,000). The group did not receive any dividends from its equity accounted investment during the year.

	Conso	Consolidated	
	2016	2015	
	\$'000	\$'000	
		_	
Shares in Dental Members Australia Pty Ltd (ownership interest			
33%)	312	270	
Share of associate's assets and liabilities			
Current assets			
Cash and cash equivalents	365	380	
Receivables	559	405	
Total current assets	924	785	
Non-current assets	580	443	
Total assets	1,504	1,228	
Current liabilities			
Trade and other payables	570	650	
Total liabilities	570	650	
Net assets	933	578	
Reconciliation to carrying amounts			
Opening net assets 1 July	270	269	
Investment in joint venture	-	-	
Profit/(loss) for the period	42	1	
Other comprehensive income	-	-	
Dividends paid	-	-	
Closing net assets	312	270	
Group's share in %	33%	33%	
Group's share in \$	312	270	
Carrying amount	312	270	
-	-		
Revenue	941	937	
Interest income	3	3	
Drafit/(loss) from continuing one atticate			
Profit/(loss) from continuing operations Profit/(loss) for the period	- 127	8	
Other comprehensive income	-	-	
Total comprehensive income	127	8	
·			
Dividends received from joint ventures			



	Consc	Consolidated		
	2016	2015		
	\$'000	\$'000		
Note 17. Property, plant and equipment				
Leasehold improvements - at cost	4,615	4,810		
Less: Accumulated depreciation	(2,981)	(2,830)		
	1,634	1,980		
Plant and equipment - at cost	15,343	15,135		
Less: Accumulated depreciation	(8,628)	(7,394)		
	6,715	7,741		
	8,349	9,721		

Reconciliations

Reconciliations of the written down values at the beginning and end of the current and previous financial year are set out below:

Consolidated	Capital works \$'000	Plant and equipment \$'000	Leasehold improvements \$'000	Total \$'000
	246	9,940	2,254	11,990
Balance at 1 July 2014				
Additions	10	449	112	571
Adjustment through business combinations #	-	(291)	-	(291)
Transfers	(246)	46	200	-
Disposals	-	(293)	(4)	(297)
Depreciation expense		(1,670)	(582)	(2,252)
Balance at 30 June 2015	10	7,731	1,980	9,721
Balance at 1 July 2015	10	7,731	1,980	9,721
Additions	126	402	65	593
Addition from business combination #	-	100	-	100
Transfers	(10)	10	-	-
Disposals	-	(215)	(122)	(474)
Depreciation expense		(1,439)	(289)	(1,728)
Balance at 30 June 2016	126	6,589	1,634	8,349

[#] Refer to note 31



Consolidated	Software* \$'000	Goodwill \$'000	Intellectual property* \$'000	Future maintainable revenue stream* \$'000	Total \$'000
Note 18. Intangible assets					
Balance at 1 July 2014	467	18,807	827	888	20,989
Additions	18		-	416	434
Addition from business combinations #	-	291	-	-	291
Disposals	(4)	(18)	-	-	(22)
Amortisation expense	(154)	-	(47)	(264)	(465)
Balance at 30 June 2015	327	19,080	780	1,040	21,227
Balance at 1 July 2015	327	19,080	780	1,040	21,227
Additions	112	-	3	286	401
Addition from business combination #	-	900	-	-	900
Disposals	(1)	-	-	(26)	(27)
Amortisation expense	(120)	-	(46)	(295)	(461)
Balance at 30 June 2016	318	19,980	737	1,005	22,040

^{*}Software, intellectual property and future maintainable revenue stream are separately acquired

[#] Refer to note 31

	Consc	lidated
	2016 \$'000	2015 \$'000
Intangible assets		
Cost	23,558	22,312
Accumulated amortisation	(1,518)	(1,085)
	22,040	21,227

Impairment tests for goodwill

The total amount of goodwill has been allocated to identified CGU's, being geographical regions.

	Consolidated	
	2016	2015
	\$'000	\$'000
North Queensland	478	478
Central Queensland	5,173	5,173
South East Queensland	12,926	12,026
Other *	1,403	1,403
	19,980	19,080

^{*} Multiple units without significant goodwill



Note 18. Intangible assets (continued)

During the year, management determined that assets be more specifically allocated to geographical regions. As a result, the Toowoomba, Brisbane, Adelaide, and Sydney CGU's have been removed and reallocated on that basis. The 'other' CGU represents multiple practices without individually significant goodwill balances.

The recoverable amount of goodwill is based on value-in-use calculations which use cash flow projections based on financial budgets approved by management covering a five year period. Future cash flows are projected over a five year period and use an implied annual growth rate of 10% (2015: 10%) and are discounted using the group's weighted average cost of capital of 11.7% (2015: 11.7%). Cash flows beyond the five year period are extrapolated using an estimated growth rate of 2% (2015: 2%) which does not exceed the long-term average growth rate for the industry in which each CGU operates. Impairment testing was conducted as at 30 April, which will be the annual date of testing going forward. Previously, impairment testing was carried out at 30 June. Addition to goodwill of \$900,000 was due to a business combination (refer to note 31), which occurred on 28 April 2016. No impairment losses were recorded in the current year.

	Consolidated	
	2016	2015
	\$'000	\$'000
Note 19. Deferred tax		
The balance comprises temporary differences attributable to:		
Amounts recognised in profit or loss:		
Property, plant and equipment	188	222
Employee benefits	208	223
Accrued expenses	95	88
Equity raising costs		26
Total deferred tax assets	491	559
Deferred tax liabilities		
Intellectual property	(220)	(177)
Other intangible assets	(310)	(312)
Total deferred tax liabilities	(530)	(489)
Net deferred tax assets/(liabilities)	(39)	70



		Consolidated	
	2016 \$'000	2015 \$'000	
Note 19. Deferred tax (continued)			
Deferred tax assets expected to be recovered within 12 months Deferred tax assets expected to be recovered after more than	303	315	
12 months Deferred tax liabilities expected to be recovered within 12	188	244	
months	-	(1)	
Deferred tax liabilities expected to be recovered after more than 12 months	(529)	(488)	
	(39)	70	
Movements			
Opening Balance	70	473	
(Debited)/Credited to profit or loss (note 8)	(109)	(403)	
Closing balance	(39)	70	

	Conso	lidated
	2016	2015
	\$'000	\$'000
Note 20. Trade and other payables		
Current		
Trade payables	2,082	2,316
Sundry payables and accruals	2,639	2,609
Unearned revenue	477	680
	5,198	5,605
Non-current		
Other payables	1,047	1,253

Refer to note 24 for detailed information on financial instruments.



	Conso	lidated
	2016	2015
	\$'000	\$'000
Note 21. Provisions		
Current		
Provision for employee benefits	490	549
Non-current		
Make good provision	210	220
Provision for employee benefits	95	76
	305	296
Make good provision		
Balance at 1 July 2015	220	230
Charged/ (credited) to income statement	(10)	(10)
Balance at 30 June 2016	210	220

Make good provision

1300SMILES Limited is required to restore the leased premises to their original condition at the end of the respective lease terms. A provision has been recognised for the estimated expenditure required to remove any leasehold improvements. These costs have been capitalised as part of the cost of leasehold improvements.

Amounts not expected to be settled within the next 12 months

The current provision for employee benefits includes accrued annual leave and long service leave. For long service leave it covers all unconditional entitlements where employees have completed the required period of service and also those where employees are entitled to pro-rata payments in certain circumstances. The entire amount of the provision of \$490,000 (2015: \$549,000) is presented as current, since the group does not have an unconditional right to defer settlement for any of these obligations. However, based on past experience, the group does not expect all employees to take the full amount of accrued leave or require payment within the next 12 months. The following amounts reflect leave that is not to be expected to be taken or paid within the next 12 months.

	Consolidated	
	2016	2015
	\$'000	\$'000
Current leave obligations expected to be settled after 12		
months	95	76



	Consolidated	
	2016	2015
	\$'000	\$'000
Note 22. Other liabilities		
Current	40=	1.64
Contingent settlement payable	137	161
Non-current		
Contingent settlement payable	<u> </u>	137
Contingent settlement payable		
Balance at 1 July 2015	298	556
Additions through business combinations	-	-
Settled / utilised during the year	(161)	(258)
Balance at 30 June 2016	137	298

	Coi	Consolidated		lidated		
	2016	2016 2015		2016 2015 2016 201	2015 2016	
	Shares	Shares	\$'000	\$'000		
Note 23. Contributed equity						
Ordinary shares - fully paid	23,678,384	23,678,384	15,501	15,501		

At 30 June 2016 50,000 (2015: 112,000) shares were held under escrow.

Details	Date	No of shares	Issue Price	\$'000
Balance	30 June 2015	23,678,384		15,501
Balance	30 June 2016	23,678,384		15,501

Ordinary shares

Ordinary shares entitle the holder to participate in dividends, and to share in the proceeds of winding up the company in proportion to the number of and amounts paid on the shares held.

On a show of hands every holder of ordinary shares present at a meeting in person or by proxy, is entitled to one vote, and upon a poll each share is entitled to one vote.

Ordinary shares have no par value and the company does not have a limited amount of authorised capital.

Capital risk management

The group's objectives when managing capital are to safeguard its ability to continue as a going concern, so that it can provide returns for shareholders and benefits for other stakeholders and to maintain an optimum capital structure to reduce the cost of capital.

In order to maintain or adjust the capital structure, the group may adjust the amount of dividends paid to shareholders, return capital to shareholders, issue new shares or sell assets to reduce debt.



Note 23. Contributed equity (continued)

The group would look to raise capital when an opportunity to invest in a business or company was seen as value adding relative to the current parent entity's share price at the time of the investment.

The group does not have any specific capital targets and nor is it subject to any external capital restrictions. The board and senior management meet monthly and review in detail the current cash position and cash flow forecasts having regard to planned expansions and take the necessary action to ensure sufficient funds are available.

The group also ensures it has sufficient reserves available to pay 2 dividends each year. The board reviews the group's position before declaring any dividend.

The cash to equity ratios at 30 June 2016 and 30 June 2015 were as follows:

	Consc	olidated
	2016	2015
	\$'000	\$'000
Cash and cash equivalents		
Net cash	7,538	6,284
Total equity		
Total capital	34,403	31,800
Cash to equity ratio	22%	20%

Note 24. Financial instruments

Financial risk management objectives

The group's activities expose it to a variety of financial risks: market risk, credit risk and liquidity risk. The group's overall risk management program focuses on the unpredictability of financial markets and seeks to minimise potential adverse effects on the financial performance of the group. The group does not use derivative financial instruments such as forward foreign exchange contracts to hedge certain risk exposures. The group uses different methods to measure different types of risk to which it is exposed. These methods include sensitivity analysis in the case of interest rate risk and ageing analysis for credit risk.

The board of directors have overall responsibility for the establishment and oversight of the risk management framework. The managing director is responsible for developing and monitoring risk management policy, and reports regularly to the board of directors on issues and compliance. Risk management policy is to identify and analyse the risks faced by the group, to set limits and controls, and to monitor risks and adherence to limits. Risk management policy and systems are reviewed regularly to reflect changes in market conditions and group activities. The group aims to develop a disciplined and constructive control environment in which all employees understand their roles and obligations.

Market risk

Foreign currency risk

The group does not undertake any significant transactions denominated in foreign currency and is not exposed to any significant foreign currency risk through foreign exchange rate fluctuations.

Price risk

The group is not exposed to any significant price risk.



Note 24. Financial instruments (continued)

Interest rate risk

The group's main interest rate risk arises from cash and cash equivalents. The group constantly analyses its interest rate exposure. Within this analysis consideration is given to potential renewals of existing positions, alternative financing and investing options and the mix of fixed and variable interest rates. The group is only exposed to interest rate risk on cash and cash equivalents at 30 June 2016.

As at the reporting date, the following assets and liabilities were exposed to Australian variable interest rates:

	Weighted Average interest rate %	2016 \$'000	Weighted Average interest rate %	2015 \$'000
Consolidated				
Cash and cash equivalents	2.74%	7,538	2.50%	6,284
Share loans	6.70%	369	5.70%	760
Other loans receivable	7.00%	438	7.00%	361
Net exposure to cash flow interest rate risk	_	8,345	_	7,405

A movement in interest rates of 1% (2015: 1%) would have an adverse/favourable effect on profit before tax of \$83,450 (2015: \$74,050) per annum. The percentage change is based on the expected volatility of interest rates using market data and analysts' forecasts.

Credit risk

Credit risk refers to the risk that a counterparty will default on its contractual obligations resulting in financial loss to the group. The entity's exposure to risk is minimised due to the majority of clients paying for their services up front. The group monitors and follows-up its accounts receivable to ensure collections are being made promptly in accordance with contractual terms and conditions and actively pursues amounts past due. Where applicable, an allowance for impairment is made, that represents the estimate of incurred losses in respect to trade and other receivables.

The maximum exposure to credit risk at the reporting date to recognised financial assets is the carrying amount, net of any provisions for impairment of those assets, as disclosed in the statement of financial position and notes to the financial statements. The group does not hold any collateral.

Credit risk is continually reviewed and managed to reduce the incidence of material losses being incurred by the non-receipt of monies due.

With respect to share loans the group may at any time, by written notice, call on the borrower to repay all or part of the outstanding amount within 13 months after the company makes a call. Where applicable, if an employee ceases to be employed by the company, the money owing will become payable on the date which is three (3) months after the date on which the employment ceases, if the employment ceases after the probationary period. A lien will remain effective after escrow has been removed on the proportionate percentage of the total shares subject to the loan outstanding. \$369,000 (2015: \$760,000) of the share loans are receivable from one party comprising an external consultant of the group.

The group limits its cash investment risk exposure on cash investments by investing in a variety of Australian deposit taking institutions.



Note 24. Financial instruments (continued)

Liquidity risk

Vigilant liquidity risk management requires the group to maintain sufficient liquid assets (mainly cash and cash equivalents) and available borrowing facilities to be able to pay debts as and when they become due and payable.

The group manages liquidity risk by continuously monitoring actual and forecast cash flows and matching the maturity profiles of financial assets and liabilities.

Further analysis of the group's current cash to equity ratio is disclosed in note 23 of these accounts.

Remaining contractual maturities

The following tables detail the group's remaining contractual maturity for its financial instrument liabilities. The tables have been drawn up based on the undiscounted cash flows of financial liabilities based on the earliest date on which the financial liabilities are required to be paid. The tables include both interest and principal cash flows disclosed as remaining contractual maturities and therefore these totals may differ from their carrying amount in the statement of financial position.

Consolidated	Weighted Average interest rate %	1 year or less \$'000	Between 1 and 2 years \$'000	Between 2 and 5 years \$'000	Over 5 years \$'000	Total \$'000
Balance at 30 June 2015 Non-derivatives Non-interest bearing						
Trade and other payables	-	2,316	249	1,004	_	3,569
Sundry payables and accruals	-	2,609	-	-	-	2,609
Other liabilities	-	161	137	-	-	298
Total non-derivatives	-	5,086	386	1,004	-	6,476
Balance at 30 June 2016 Non-derivatives Non-interest bearing						
Trade and other payables		2,082	239	764	-	3,085
Sundry payables and accruals		2,639	-	-	-	2,639
Other liabilities	_	137	-	-	-	137
Total non-derivatives	-	4,858	239	764	-	5,861

The cash flows in the maturity analysis above are not expected to occur significantly earlier than disclosed.

Fair value

The carrying amounts of trade receivables and payables are assumed to approximate their fair values due to their short-term nature. The fair value of financial liabilities for disclosure purposes is estimated by discounting the future contractual cash flows at the current market interest rate that is available to the group for similar financial instruments. The fair value of current borrowings and contingent consideration approximates the carrying amount.



Note 25. Key management personnel disclosures

Compensation

The aggregate compensation made to directors and other members of key management personnel of the group is set out in the remuneration report.

Shareholdings

The number of shares in the parent entity held during the financial year by each director and other members of key management personnel of the group, including their personally related parties, is set out in the remuneration report.

Related party transactions

Transactions with related entities of the key management personnel are set out in note 29.

Note 26. Remuneration of auditors

During the financial year the following fees were paid or payable for services provided by the auditors of the company, and their related practices:

	(Consolidated
	2016	2015
	\$'000	\$'000
(i) Audit and other assurance services		_
Audit and review of financial statements	74,250	100,000
(ii) Taxation services		
Tax compliance services	13,500	14,040
		_
Total remuneration	87,750	114,040

Auditors in 2016 are PKF Hacketts Audit. Auditors in 2015 were PricewaterhouseCoopers.

Note 27. Contingent liabilities

The group had \$1,395,000 contingent liabilities as at reporting date (2015: \$1,395,000), in respect of property leases.

Note 28. Commitments for expenditure

2015 \$'000
\$'000
2,123
6,046
1,915
10,084

Lease commitments – finance

As at 30 June 2016 and 30 June 2015 there were no commitments in relation to finance leases payable.

Note 29. Related party transactions

Parent entity

1300SMILES Limited is the parent entity.

The ultimate controlling entity is Dr Daryl Holmes who has a 62.13% (2015: 62.13%) interest in 1300SMILES Limited.

Subsidiaries

Interests in subsidiaries are set out in note 33.

Key management personnel

Disclosures relating to key management personnel are set out in note 25 and the remuneration report in the directors' report.

Transactions with related parties

The following transactions occurred with related parties:

	Consolidated	
	2016 \$'000	2015 \$'000
Received for goods and services:		
DMA Commission revenues*	605,152	645,999
Dental management services#	60,445	69,157
Payment for other expenses:		
Rental expense paid to related parties**	651,374	553,040

^{*}The group is party to an agreement on normal commercial terms and conditions with Dental Members Australia Pty Ltd to introduce and refer new members to the dental plan, in return for commission.

- Golden Arch Pty Limited ATF the Whistler Trust provides rental premises to an amount of \$471,456 (2015: \$418,223).
- Ashbourne Park Pty Limited ATF Daryl Holmes Superannuation Fund provides rental and storage premises to an amount of \$151,105 (2015: \$134,817).
- Three Islands Pty Ltd provides rental premises to an amount of \$76,612 (2015: nil).

Included in operating lease commitments in note 28 is \$196,927 committed to Ashbourne Park Pty Ltd over a period of 2 years, \$369,266 committed to Golden Arch Pty Ltd over a period of 2 years, and \$673,299 committed to Three Island Pty Ltd over a period of 10 years.

Receivable from and payable to related parties

There were \$482,000 (2015: \$286,000) trade receivables and \$182,000 (2015: \$182,000) payables from related parties at the reporting date.

Loans to/from related parties

There were no loans to or from related parties at the reporting date.

Other transactions

During the year, the group made payments of \$286,337 (2015: \$415,982) to Dentist Members Australia Pty Ltd for dental plans.

Terms and conditions

All transactions were made on normal commercial terms and conditions and at market rates.

^{**}The group is party to the following agreements on normal commercial terms and conditions with the managing Director, Dr Daryl Shane Holmes, or entities related to Dr Holmes:

^{*}The company received revenue of \$60,445 (2015: \$69,157) for dental management services from Golden Arch (Qld) Pty Ltd for services provided under a Dental Service Agreement.

Note 30. Parent entity information

a) Summary financial information

The individual financial statements for the parent entity show the following aggregate amounts:

	0 00 0	
	Consolidated	
	2016	2015
	\$'000	\$'000
Balance Sheet		
Current assets	8,889	7,629
Total assets	41,256	39,957
Current liabilities	5,237	6,276
Total liabilities	6,771	8,179
Shareholders equity		
Contributed equity	15,501	15,501
Retained earnings	18,984	16,277
	34,485	31,778
Profit or loss for the year (after tax)	7,728	6,779
Total comprehensive income	7,728	6,779

b) Guarantees entered into by the parent entity

The parent entity did not enter into guarantees in respect of bank loans or loans of subsidiaries as at 30 June 2016 and 30 June 2015.

c) Contingent liabilities of the parent entity

The parent entity had \$1,395,000 (2015: \$1,395,000) contingent liabilities as at 30 June 2016 in respect of property leases.

d) Contractual commitments for the acquisition of property, plant or equipment
The parent entity did not have any contractual commitments for the acquisition of property, plant or
equipment as at 30 June 2016 and 30 June 2015.



Note 31. Business combinations

On 28 April 2016 the DentalPlus practice located in Brendale, Queensland was acquired. During the year ended 30 June 2015, there were no business acquisitions made.

Details of the purchase consideration, the net assets acquired and goodwill are as follows:

	Consolidated	
	2016	2015
	\$'000	\$'000
Purchase consideration:		
Cash paid	1,000	-
Contingent consideration	-	-
Vendor finance	-	-
Total purchase consideration	1,000	-
Assets and liabilities recognised as a result of the acquisition are	as follows:	
	Fair Value	Fair Value
	\$'000	\$'000
Property, plant and equipment	100	-
Goodwill	900	-
Net assets acquired	1,000	-

Goodwill has arisen from customer relationships that do not meet the definition of an identifiable intangible asset at the date of acquisition and synergies expected to be achieved from integrating the back office processing of the acquired practices with the existing business of 1300SMILES Limited. None of the goodwill is expected to be deductible for tax purposes. At the end of the current year there have been no adjustments to this balance of goodwill.

Acquisition-related costs

During the current year there are \$40,870 (2015: nil) acquisition-related costs that are included in operating expenses in profit or loss and in operating cash flows in the statement of cash flows.

Note 32. Fair value measurement of financial instruments

This section explains the judgements and estimates made in determining the fair values of the financial instruments that are recognised and measured at fair value in the financial statements. To provide an indication about the reliability of the inputs used in determining fair value, the group has classified its financial instruments into the three levels prescribed under the accounting standards.

AASB13 requires disclosure of fair value measurements by level of the following fair value measurement hierarchy:

Level 1: Quoted prices (unadjusted) in active markets for identical assets or liabilities;

Level 2: Inputs other than quoted prices included within level 1 that are observable for the asset or liability, either directly or indirectly;

Level 3: Inputs for the asset or liabilities that are not based on observable market data (unobservable inputs).



Note 32. Fair value measurement of financial instruments (continued)

The following table presents the group's financial assets and financial liabilities measured and recognised at fair value at 30 June 2016 and 30 June 2015 on a recurring basis.

		Consolidated	
		Level 3	Level 3
		2016	2015
	Note	\$'000	\$'000
Other liabilities			
Contingent consideration payable	22	137	298

There were no transfers between levels 1, 2 or 3 for recurring fair value measurements during the year.

The group did not measure any financial assets or financial liabilities on a non-recurring basis as at 30 June 2016.

The contingent consideration liability is a level 3 financial instrument, which arose from the acquisition of the dental practices in Adelaide and Sydney. The following table shows the valuation technique and the key unobservable inputs used in the determination of fair value of the contingent consideration liability.

Due to the amount and nature of the balance, valuation techniques and processes have not been disclosed.

Note 33. Subsidiaries

The consolidated financial statements incorporate the assets, liabilities and results of the following subsidiary in accordance with the accounting policy described in note 2:

		Equity holding	
		2016	2015
Name of entity	Country of incorporation	%	%
			_
1300SMILES (BOH Dental) Pty Ltd	Australia	100	100



Note 34. Reconciliation of profit after income tax to net cash from operating activities

	Consolidated	
	2016	2015
	\$'000	\$'000
Profit after income tax expense for the year	7,623	6,580
Adjustments for:		
Capitalised interest on share loans	-	-
Net loss on sale of non-current assets	(302)	53
Write off of non-recoverable deposits and other assets	-	-
Share of (profits)/losses of associates not received as dividends	(42)	(2)
Gain on derecognition of contingent consideration	-	(108)
Gain on acquisition	-	-
Depreciation and amortisation	2,189	2,717
Change in operating assets and liabilities:		
(Increase) in trade and other receivables	(233)	(158)
(Increase)/decrease in deferred tax assets	70	403
(Increase)/decrease in other assets	175	(48)
Increase/(decrease) in trade and other payables	(613)	(160)
Increase /(decrease) in deferred tax liabilities	(39)	-
Increase/(decrease) in current tax payable	(1,049)	(575)
Decrease in other provisions	(50)	-
Decrease in GST payable	(161)	
Net cash inflows from operating activities	7,569	8,702

Note 35. Subsequent events

A fully franked final dividend of 11.5 cents per share has been declared and is payable on 29 September 2016.

Apart from the matter mentioned above, no other matter or circumstance has arisen since 30 June 2016 that has significantly affected, or may significantly affect the group's operations, the results of those operations, or the group's state of affairs in future financial years.



In the directors' opinion:

- a) the financial statements and notes set out on pages 8 to 62 are in accordance with the *Corporations Act 2001*, including:
 - i) complying with Accounting Standards, the *Corporations Regulations 2001* and other mandatory professional reporting requirements; and
 - ii) giving a true and fair view of the consolidated entity's financial position as at 30 June 2016 and of its performance for the financial year ended on that date; and
- b) there are reasonable grounds to believe that the company will be able to pay its debts as and when they become due and payable.

Note 2 confirms that the financial statements also comply with International Financial Reporting Standards as issued by the International Accounting Standards Board.

The directors have been given the declaration by the managing director and finance team leader as required by section 295A of the *Corporations Act 2001*.

This declaration is made in accordance with a resolution of the directors.

Dr Daryl Holmes Director

Townsville 11 August 2016



INDEPENDENT AUDITOR'S REPORT TO THE MEMBERS OF 1300SMILES LIMITED

Report on the Financial Report

We have audited the accompanying financial report of 1300SMILES Limited ("the Company") and its controlled entities ("the consolidated entity") which comprises the consolidated balance sheet as at 30 June 2016, the consolidated statement of comprehensive income, the consolidated statement of changes in equity and the consolidated statement of cash flows for the year then ended, notes comprising a summary of significant accounting policies and other explanatory information, and the Directors' declaration of the group comprising the company and the entities it controlled at the year's end or from time to time during the financial year.

Directors' Responsibility for the Financial Report

The Directors of the Company are responsible for the preparation of the financial report that gives a true and fair view in accordance with Australian Accounting Standards and the *Corporations Act 2001* and for such internal control as the Directors determine is necessary to enable the preparation of the financial report that is free from material misstatement, whether due to fraud or error. In Note 1, the Directors also state, in accordance with Accounting Standard AASB 101: *Presentation of Financial Statements*, that the financial statements comply with International Financial Reporting Standards.

Auditor's Responsibility

Our responsibility is to express an opinion on the financial report based on our audit. We conducted our audit in accordance with Australian Auditing Standards. Those standards require that we comply with relevant ethical requirements relating to audit engagements and plan and perform the audit to obtain reasonable assurance about whether the financial report is free from material misstatement.

An audit involves performing procedures to obtain audit evidence about the amounts and disclosures in the financial report. The procedures selected depend on the auditor's judgment, including the assessment of the risks of material misstatement of the financial report, whether due to fraud or error. In making those risk assessments, the auditor considers internal control relevant to the company's preparation of the financial report that gives a true and fair view in order to design audit procedures that are appropriate in the circumstances, but not for the purpose of expressing an opinion on the effectiveness of the company's internal control. An audit also includes evaluating the appropriateness of accounting policies used and the reasonableness of accounting estimates made by the Directors, as well as evaluating the overall presentation of the financial report.

We believe that the audit evidence we have obtained is sufficient and appropriate to provide a basis for our audit opinion.

Independence

In conducting our audit, we have complied with the independence requirements of the *Corporations Act* 2001.



Auditor's Opinion In our opinion:

- (a) the financial report of 1300SMILES Limited is in accordance with the *Corporations Act 2001*, including:
 - (i) giving a true and fair view of the consolidated entity's financial position as at 30 June 2016 and of its performance for the year ended on that date; and
 - (ii) complying with Australian Accounting Standards and the *Corporations Regulations* 2001; and
- (b) the consolidated financial statements and notes also comply with International Financial Reporting Standards as disclosed in Note 2.

Report on the Remuneration Report

We have audited the Remuneration Report included in pages 11 to 18 of the Directors' Report for the year ended 30 June 2016. The Directors of the Company are responsible for the preparation and presentation of the Remuneration Report in accordance with Section 300A of the *Corporations Act 2001*. Our responsibility is to express an opinion on the Remuneration Report, based on our audit conducted in accordance with Australian Auditing Standards.

Auditor's Opinion

In our opinion the Remuneration Report of 1300SMILES Limited for the year ended 30 June 2016, complies with section 300A of the *Corporations Act 2001*.

PKF HACKETTS AUDIT

PKF Hacketys

Shaun Lindemann

Partner

Brisbane, 11 August 2016



The shareholder information set out below was applicable as at 30 June 2016.

Distribution of equitable securities

Analysis of number of equitable security holders by size of holding:

	Number of holders of ordinary shares
1 to 1,000	1,422
1,001 to 5,000	618
5,001 to 10,000	89
10,001 to 50,000	55
50,001 to 100,000	9
100,001 and over	12
	2,205
Holding less than a marketable parcel	

Equity security holders

Twenty largest quoted equity security holders

The names of the twenty largest security holders of quoted equity securities are listed below:

		Ordinary shares
		% of total
	Number held	shares issued
Dr Daryl Holmes	14,116,837	59.62%
JP Morgan Nominees Australia Ltd	1,259,211	5.32%
Evelin Investments Pty Ltd	980,000	4.14%
Citicorp Nominees Pty Ltd	744,007	3.14%
Ashbourne Park Pty Ltd	550,702	2.33%
Upper Avalon Pty Ltd	354,145	1.50%
Dr Russell Kay Hancock	340,000	1.44%
B P J Investments Pty Ltd	250,000	1.06%
National Nominees Ltd	148,184	0.63%
Mr Kevin John Holmes + Mrs Janita Dawn Holmes	144,752	0.61%
BNP Paribas Noms Pty Ltd	128,979	0.54%
ABN AMRO Clearing Sydney Nominees Pty Ltd	101,431	0.43%
MMANDIM Pty Ltd	100,000	0.42%
HSBC Custody Nominees	93,129	0.39%
Mr Kent Gush	80,000	0.34%
Gang-Gang Pty Ltd	78,875	0.33%
Mr Bradley John Holmes + Mrs Seiko Holmes	71,932	0.30%
Kredithaus Pty Ltd	66,000	0.28%
Mr David Solomons	51,617	0.22%
ANCAM Pty Ltd	50,000	0.21%
	19,709,801	83.24%

There are no unquoted equity securities.



Substantial holders

Substantial holders in the Company are set out below:

	Ordinary share % of tota	
	Number held	shares issued
Dr Daryl Holmes	14,711,729	62.13

Voting rights

The voting rights attached to ordinary shares are set out below:

Ordinary shares

On a show of hands every member present at a meeting in person or by proxy shall have one vote and upon a poll each share shall have one vote.

There are no other classes of equity securities.

Restricted securities

Shares held under voluntary escrow, by escrow expiry date, comprise:

Month	2016	2017	2018	2019	2020
					_
January					
February					
March					
April					
May					
June					
July					
August					
September	10,000	10,000	10,000	10,000	10,000
October					
November					
December					
Annual total	10,000	10,000	10,000	10,000	10,000
Overall total					50,000

1300 SMILES Dentists

